

Page 7-4 to 7 and 11 7-28 to 30 and 33

BUTTON ACTUATORS Ø22mm

- · Spring return flush, extended and shrouded
- Push-push flush and extended
- Mushroom-head
- · Mechanical reset
- · Illuminated.



Page 7-8 and 12 7-31 and 34

DOUBLE AND TRIPLE TOUCH ACTUATORS Ø22mm

- · Double touch with or without indicator
- Triple touch.



Page 7-9 and 12 7-32 and 35

SELECTOR SWITCHES Ø22mm

- · Short lever
- Long lever
- Key
- Knob
- · Illuminated.



PILOT LIGHTS Ø22mm

• Monoblock LED.

MONOBLOCK BUZZERS Ø22mm

• Continuous or pulse tone.

COMMUNICATION INTERFACES Ø22mm

- USB
- RJ45.



Page 7-16 to 24 7-38 to 43

ADD-ON ELEMENTS, ACCESSORIES AND SPARE PARTS FOR PUSHBUTTONS AND SELECTOR SWITCHES

- · Mounting adapter
- · Contact elements
- LED integrated elements
- Lamp holders
- Labelling and label holders
- Bulbs.



Page 7-25

CONTROL STATIONS

- 1 to 6 holes option without actuators
- Complete units with 1 button.



Page 7-14

7-36

POTENTIOMETERS Ø22mm

- Potentiometer included in the product with graduated scale.
- Metal potentiometer drives with:
 - graduated scale
- variable index.



Page 7-37

METAL JOYSTICKS Ø22mm

- 2 directions
- 4 directions
- 2 directions with mechanical interlock
- 4 directions with mechanical interlock
- Complete with contact elements.



- Simple and snap on installation
- Highly conductive contacts
- Robust for severe ambient conditions
- Contact operation: double breaking action, direct opening operation and self cleaning.

	SEC.	-	PAGE
PLatinum Ø22mm series			
Pushbutton actuators, spring return	7	-	
Push-push button actuators	7	-	
Mechanical reset button, spring return		-	5
Pushbutton actuators with symbol, spring return	7	-	
Mushroom-head pushbutton actuators	7	-	7
Double and triple-touch button actuators, spring return	7	-	8
Selector switch actuators	7	-	
Selector switch actuator knobs	7	-	
Illuminated button actuators, spring return		-	11
Illuminated push-push button actuators	7	-	
Illuminated mushroom-head actuators	7	-	
Double-touch button actuators, spring return, with indicator	7	-	
Illuminated selector actuators	7	-	12
Pilot light heads	7	-	13
Monoblock LED pilot lights, steady light	7	-	13
Monoblock potentiometers		-	
Monoblock buzzers	7	-	15
USB-RJ45 communication interfaces	7	-	15
Accessories, spare parts and labels		-	16
Mounting adapter and contact, LED, test elements	7	-	20
PLatinum series control stations	7	- 5	
8 LM Ø22mm metal series			
	7		00
Pushbutton actuators, spring return		-	
Push-push button actuators		-	
Mechanical reset button, spring return		-	
Pushbutton actuators with symbol, spring return		-	
Mushroom-head pushbutton actuators		-	
Double and triple-touch button actuators, spring return		-	
Selector switch actuators		-	
Illuminated button actuators, spring return		-	
Illuminated push-push actuators		-	
Illuminated mushroom-head actuators		-	
Double-touch button actuators, spring return, with indicator		-	
Illuminated selector actuators		-	
Pilot light heads		-	
Potentiometer drives		-	
Joysticks		-	
Accessories, spare parts and labels	7	-	38
Mounting adapter and contact - lamp holder - test elements		-	
Dimensions	7	- 4	46
Wiring diagrams	7	- !	51
withing diagrams		_	0 1



QUALITY TOUCH!



LOW ACTUATOR PROFILE

The external actuator bezel has a low profile and reduced front thickness.



CUSTOMISING CAPABILITY

To simplify stock management, the series includes actuators without cap or lens and separate caps and lenses for quick installation or replacement on spring return and push-push types; all these are sold as accessories.

HIGH DEGREE OF PROTECTION IP66, IP67 and IP69K

The actuators have been tested to guarantee a degree of protection per IEC/EN IP66, IP67, IP69K and UL Type 4X, appropriate for use even in extreme ambient conditions.

ELEGANT STYLE AND ERGONOMIC DESIGN

All the series elements have an ergonomic design and, at the same time, particular care has been given to minimum detail aesthetics.

LONG ACTUATOR MECHANICAL LIFE

High performance characteristics assure 5,000,000 cycle mechanical life for spring-return actuators, 1,000,000 for double and triple touch units and 300,000 for emergency-stop types.

- MATERIALS RESISTANT TO OILS, SOLVENTS AND HYDROCARBONS
- USAGE AT EXTREME TEMPERATURE CONDITIONS

Operation temperature range between -25° and +70°C.

cULus, EAC, RINA and CCC CERTIFICATIONS.

INSTALLATION



Actuator fixing on the mounting surface, through a Ø22mm/0.87 drilled hole, is obtained using its threaded ring, easily rotated by hand or by socket spanner/wrench.



- duly sized to avoid actuator rotation on the mounting surface and to give an orientation reference point for users during panel installation and during contact fitting on the actuator
- This anti-rotation fastener collapses inside the gasket to allow fitting also when drilled holes are round without
- mounting surface has a gripping action (suction effect) offering additional adhesion properties.

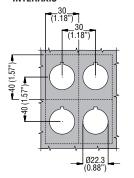


The mounting adapter and the actuators each have clearly visible reference indications making the snap-on fitting between the two easy and intuitive.



- Electrical contact and LED elements are snapped onto the mounting adapter.
- The activation of the middle contacts is standard supplied on all non-illuminated spring return and push-push button or selector switch actuators.

REDUCED DIMENSIONS AND **INTERAXIS**



Minimum pitch:

- 30x40mm/1.18x1.57" between drillings for two actuators on a mounting surface
- 30x55mm/1.18x2.16" between drillings for two double and triple-touch actuators or when spring clamp contacts are used.



Total depth, from the external mounting surface to the end of the first contact element is just 43mm/1.69"

CONTACT ELEMENTS

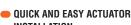


- Miniaturised size
- High electric conductivity 5V 1mA Up to 9 contact elements can be
- installed Available versions: Front and base
- mount with screw terminals while front-mount only with faston and spring-clamp terminals
- Contact operation: double breaking action, direct (positive) action operation and wiping effect.

HIGH-LUMINOSITY LED ELEMENTS



- Miniaturised size
- Long electrical life: 100,000h
- Versions for base mounting and with screw or spring-clamp terminals
- Overvoltage protection Withstand vibrations
- Protection against stray currents in wiring
- Flickering phenomenon reduction
- Steady and flashing light versions
- Supply voltages:
 12...30VAC/DC
- 85...140VAC • 185...265VAC
- Test elements installed beside and connected with the relative LED element allow checking if all LED elements of the installation are working properly.





- There is an anti-rotation fastener,
- reference index.
- The sealing gasket for the actuator

PLatinum Ø22mm series

DOUBLE AND TRIPLE TOUCH **ACTUATORS**



- IEC IP66, IP67, IP69K and UL Type 4X degree of protection
- Double touch button actuators, with 2 flush or 1 flush and 1 extended
- Triple touch button actuators with 2 flush and middle extended butons
- Versions with or without indicator.

MECHANICAL RESET BUTTONS



Rod adjustment directly on acutator front (1...4mm/0.04...0.16").



- Up to 6 contact elements can be mounted

ADAPTER FOR DIN RAIL MOUNTING



Permits the fitting of the Platinum and 8 LM2T series buttons on DIN rail, in panels and modular boxes.
Only 35mm/1.38" wide (2 modules).

EMERGENCY STOP ACTUATORS



- Actuator structure suitable to warrant direct opening operation with mechanical latching for emergency stopping per ISO 13850 and IEC/EN
- Auto-monitor contact elements are available with functions to:
 - Constantly control the correct installation (mounting adapter and NC contact with the actuator) and proper operation of the NC contact
 - Open the circuit in the case of malfunctions (e.g. the contact detaches from the mounting adapter due to strong vibrations or shock).



- There is a green line around the actuator body to spot when the emergency stop is at rest or
- Use of Ronis keys
- Various accessories available (e.g. yellow E-stop disks, padlockable protection and rubber actuator boots).

SHROUD



Suitable for all Platinum and 8 LM2T mushroom-head latch buttons, guarantees protection against accidental on-board machinery contact.

SELECTOR SWITCH ACTUATORS



Lever design assures excellent grip



High visibility on front or side and actuator inscription shows exact switch position



Use of Ronis keys



Activation of the middle contacts is standard supplied on 2 and 3 position selector switches.

MONOBLOCK POTENTIOMETERS



- Potentiometer included in the
- product. Protection rating IP66, IP67 and IP69K and UL Type 4X.
- Resistance values from 1 to $500k\Omega$.

PILOT LIGHTS



- Protection rating IP66, IP67, IP69K and UL Type 4X for LED monoblock pilot lights and pilot light heads.
- Long life and low consumption.

MONOBLOCK BUZZERS



- Continuous or pulse-tone monoblock buzzers in a single product. IP40 version (90dB/10cm) and IP66,
- IP67, IP69K and UL Type 4X, version (80dB/10cm) available.

COMMUNICATION INTERFACES



- Protection rating IP65, UL Type 4X.
- USB and RJ45 for Ethernet types with data transmission in both
- USB type 3.0 (backward compatible with USB 2.0).

PLASTIC CONTROL STATIONS



- IP66, IP67, IP69K and UL Type 4X protection degrees.
 Empty pushbutton stations with 1 to
- 6 way option and complete control stations with various mushroomhead stop buttons
- Quick installation and wiring ease with the relative base-mount contact and LED elements, snap in place on the base
- Installation of screw and springclamp terminal contact and LED elements also on the internal cover surface.

Order code

Colour

Pushbutton actuators, spring return







per pkg n° [kg] Flush (without mounting adapter). Spring return. LPC B102 0.025 Black 10 0.025 **LPC B103** Green 10 LPC B104 Red 10 0.025 LPC B105 Yellow 10 0.025 **LPC B106** Blue 10 0.025 **LPC B108** White 10 0.025 Extended (without mounting adapter). Spring return. **LPC B202** Black 10 0.027 **LPC B203** Green 10 0.027 **LPC B204** 10 0.027 Red Yellow **LPC B205** 0.027 1 **LPC B206** 0.027 Blue **LPC B208** 0.027 White Shrouded (without mounting adapter). Spring return. 0.027 **LPC B302** Black 10 **LPC B303** 10 0.027 Green **LPC B304** Red 10 0.027 **LPC B305** Yellow 0.027 1 **LPC B306** Blue 1 0.027 **LPC B308** White 1 0.027

Push-push button actuators



LPC Q10...



LPC Q20...

Order code	Colour	Qty per pkg	Wt
		n°	[kg]

Flush (without mounting adapter).

Push on-push off.

LPC Q1020	Black	10	0.025
LPC Q1030	Green	10	0.025
LPC Q1040	Red	10	0.025
LPC Q1050	Yellow	1	0.025
LPC Q1060	Blue	1	0.025
LPC Q108€	White	1	0.025

Extended (without mounting adapter). Push on-push off.

10 0.027 LPC 02020 Black LPC Q203**⊕** Green 10 0.027 LPC Q2040 Red 10 0.027 LPC Q2050 Yellow 0.027 LPC Q2060 0.027 Blue LPC Q2080 White 0.027

Use contact elements LPX C10A (EM) and LPXC01 (NC) only

Contact elements LPX C10 (NO) and LPX C01D (LB) cannot be fitted on these actuators.
For the number of contacts that can be fitted, see the indication here to the

Operational characteristics

- Any mounting position allowed
- Ambient conditions:
- Operating temperature: -25...+70°C
- Storage temperature: -40...+85°C

- Degree of protection:
 Per IEC/EN: IP66, IP67 and IP69K
 Per UL/CSA: Type 1, 2, 3R, 4, 4X, 12, 12K.

Materials

Wt

Qty

Polyamide.

Mechanical endurance

Operating force: <0.5kg/1.1lb (actuator). Mechanical life:

- Spring return actuators: 5,000,000 cycles
- Push-push actuators: 500,000 cycles.

Mounting adapter

See page 7-20. Type: LPX AU120.

Actuators are installed through a Ø22mm/Ø0.87" drilling with a threaded fixing ring (Tmax = 2.3Nm/1.69lbft) also on the cover of LPZ control stations.

The mounting adapter directly snaps onto the actuator.

Contact elements for spring-return button actuators See page 7-20, 7-23 or 7-24.

туре	Termination
Front-mount types snap onto LPX	AU120 mounting
adapter (to purchase separately)	

Up to 9 contacts can be fitted: 3 each on the left, middle and right, one behind the other.

They can also be fitted internally on the cover surface of LPZ control stations, up to 3 elements per actuator.

1NO	LPX C10	Screw
	LPX CF10	Faston
	LPXCS10	Spring clamp
1EM	LPX C10A	Screw
1NC	LPX C01	Screw
	LPX CF01	Faston
	LPX CS01	Spring clamp
1LB	LPX C01D	Screw

Base mount types snap into LPZ control station base. See example on page 7-27.

Up to 3 contacts can be fitted per control station actuator.

1NO	LPX CB10	Screw
1NC	LPX CB01	Screw

Contact elements for push-push button actuators See page 7-20.

Type:

LPX C10A (1EM)

LPX C01 (1NC)

Contacts snap onto the adapter and also internally on the cover surface of LPZ control stations.

Up to 6 contacts can be fitted: 2 each on the left, middle and right, one behind of the other; up to 3 elements per control station actuator.

All these actuators are standard supplied with action plug for middle contacts.

Certifications and compliance

Certifications obtained: UL Listed for USA and Canada, (cULus - File E93601), as Auxiliary Devices; EAC, CCC,

Mechanical reset buttons, complete unit, spring return



Order code	Colour	Qty per pkg	Wt
		n°	[kg]
Flush /F Omm /O O" strake) Adjustable langth O 150mm /F O"			

Flush (5.2mm/0.2" stroke). Adjustable length 0-150mm/5.9". Complete with shaft (without mounting adapter). Spring return.

LPC R1002	Black	10	0.038
LPC R1003	Green	10	0.038
LPC R1004	Red	10	0.038
LPC R1006	Blue	10	0.038
LPC R1196€	Blue (RESET)	10	0.038

Extended (5.2mm/0.2" stroke). Adjustable length 0-150mm/5.9". Complete with shaft (without mounting adapter). Spring return. LPC R2004 Red 0.040

With "RESET" caption on actuator.

E.g. Not suitable for LPZ control stations.

Pushbutton actuators, spring return, with symbol



LPC B11...



Order code	Symbol	Colour	Qty per pkg	Wt
			n°	[kg]
Flush (without m	ounting adapt	ter). Sprin	g return.	
LPC B1102	0	Black	10	0.025
LPC B1104		Red	10	0.025
LPC B1113	1	Green	10	0.025
LPC B1118		White	10	0.025
LPC B1123	II	Green	1	0.025
LPC B1128		White	1	0.025
LPC B1132	ST0P	Black	1	0.025
LPC B1134		Red	10	0.025
LPC B1142		Black	10	0.025
LPC B1148	← 0	White	10	0.025
LPC B1152	1	Black	10	0.025
LPC B1158	T @	White	10	0.025
LPC B1163	START	Green	10	0.025
LPC B1168		White	1	0.025
LPC B1176	R	Blue	1	0.025
LPC B1178		White	1	0.025
LPC B1196	RESET	Blue	10	0.025
LPC B1502	→	Black	10	0.025
LPC B1512	→ -	Black	10	0.025
Extended (without mounting adapter). Spring return.				
LPC B2102	0	Black	10	0.027
LPC B2104	1	Red	10	0.027
LPC B2132	ST0P	Black	1	0.027
LPC B2134	1	Red	10	0.027
Arrow symbol can be used to indicate right or left.				

Arrow symbol can be used to indicate right or left.Arrow symbol can be used to indicate up or down.

Operational characteristics

- Any mounting position allowed
 Fine rod adjustment (1-4mm/0.04-0.16") on front with screwdriver by removing actuator cap for mechanical reset buttons
- Ambient conditions:
 - Operating temperature: -25...+70°C
 - Storage temperature: -40...+85°C
- Degree of protection:
- Per IEC/EN: IP66, IP67 and IP69K
- Per UL: Type 1, 2, 3R, 4, 4X, 12, 12K.

Mechanical endurance

Operating force: <0.5kg/1.1lb (actuator). Mechanical life: 5,000,000 cycles.

Mounting adapter

See page 7-20. Type: LPX AU120.

Actuators are installed through a Ø22mm/Ø0.87" drilling with a threaded fixing ring (Tmax = 2.3Nm/1.69lbft) also on the cover of LPZ control stations except for LPC R... types.
The mounting adapter directly snaps onto the actuator.

Contact elements for mechanical reset buttons See page 7-20 or 7-23.

Front mount types snap onto LPX AU120 mounting adapter (to purchase separately), if any contacts are needed. Up to 6 contacts can be fitted: 3 each on the left and right, one behind the other.

1NO	LPX C10	Screw
	LPX CF10	Faston
	LPX CS10	Spring clamp
1EM	LPX C10A	Screw
1NC	LPX C01	Screw
	LPX CF01	Faston
	LPX CS01	Spring clamp
1LB	LPX C01D	Screw

Contact elements for spring-return button actuators See pages 7-20, 7-23 or 7-24.

Туре	Termination
Front mount types onen ente I DV	All100 mount

Front-mount types snap onto LPX AU120 mounting adapter (to purchase separately).

Up to 9 contacts can be fitted: 3 each on the left, middle and right; one behind the other.

They can also be fitted internally on the cover surface of control stations LPZ, up to 3 elements per actuator.

control stations El Z, up to o ciomento per actuator.			nonto por actuator.
	1NO	LPX C10	Screw
		LPX CF10	Faston
		LPX CS10	Spring clamp
	1EM	LPX C10A	Screw
	1NC	LPX C01	Screw
		LPX CF01	Faston
		LPX CS01	Spring clamp
	1LB	LPX C01D	Screw

Base-mount types snap into LPZ control station base. See example on page 7-27.

Up to 3 contacts can be fitted per control station actuator.

	<u>'</u>		
1NO	LPX CB10	Screw	
1NC	LPX CB01	Screw	

The LPC B... actuators are standard supplied with action plug for middle contacts.

Certifications and compliance

Certifications obtained: UL Listed for USA and Canada, (cULus - File E93601), as Auxiliary Devices; EAC, CCC, RINA

LPC B21

Order code

Symbol

Colour

Qty

Wt

Pushbutton actuators, spring return, with symbol



46	-,		per pkg	
			n°	[kg]
Spring return (with	out mounting	adapter).		
LPCB@@18@	40	8	50	0.027
LPCB@200	OPEN	8	50	0.027
LPCB@0210	CLOSED	8	50	0.027
LPCB@0220	1	8	50	0.027
LPCB@23@		8	50	0.027
LPCB@@25@	+	8	50	0.027
LPCB@260	-	8	50	0.027
LPCB@278	<u>~</u>	8	50	0.027
LPCB@928@	- ☆ -	8	50	0.027
LPCB@290	坐	8	50	0.027
LPCB@9300	ALTO	8	50	0.027
LPCB@9310	BASSO	8	50	0.027
LPCB@9320	sx *	8	50	0.027
LPCB@933@	□x →	8	50	0.027
LPCB@9349	MAN	8	50	0.027
LPCB@@35@	AUT0	8	50	0.027
LPCB@938@	TRIP	8	50	0.027
LPCB@0390	TEST	8	50	0.027
LPCB@9400	\triangle	8	50	0.027
LPCB@@41@	ı ∱ r	8	50	0.027
LPCB@9420	\bigcirc	8	50	0.027
LPCB@0430	@	0	50	0.027
LPCB@944@	1	8	50	0.027
LPCB@45@	ww	8	50	0.027
LPCB@46@		8	50	0.027
LPCB@47@	\Diamond	8	50	0.027
LPCB@48@		8	50	0.027
LPCB@49@	↑↓	8	50	0.027
LPCB@952@	\sim	8	50	0.027
LPCB@953@	<u>L</u>	0	50	0.027
LPCB@954@	(8	50	0.027
LPCB@955@		8	50	0.027
LPCB00560	START STOP	8	50	0.027
LPCB00578	III	8	50	0.027
LPCB@958@	IV	8	50	0.027
LPCB@959@	₹.	8	50	0.027
LPCB@@60@	, <u>*</u>	8	50	0.027
LPCB@@61@	;	8	50	0.027
LPCB@62@	\sim	8	50	0.027
LPCB@63@	<u></u>	8	50	0.027
LPCB@64@	①	8	50	0.027
LPCB@0650	T)	8	50	0.027
LPCB@@66@	,6	8	50	0.027
LPCB@67®	↔	8	50	0.027
LPCB@68@	<u>^</u> !\	0	50	0.027

• Add letter "L" if illuminated type is required.

LPCB0@69@

For the type of actuator, add: 1 for flush or 2 for extended.
 Add the actuator colour: 2 black only for non-illuminated type;

+>

3 green, 4 red, 5 yellow, 6 blue, 8 white or 7 transparent for illuminated version.

6

50

- Products available on specific request for a minimum multiple quantity of 50 pieces per type.
- 6 Consult Customer Service for assistance; see contact details or inside front cover.
- Symbol indicating dangerous voltage (IEC 60417 5036-a).

Examples of complete order codes:

LPC B2 25 8 – extended non-illuminated white pushbutton with + symbol LPC BL1 68 5 – flush illuminated yellow pushbutton actuator with 1 symbol.

Operational characteristics

- Any mounting position allowed
- Ambient conditions:
- Operating temperature: -25...+70°C
- Storage temperature: -40...+85°C
- Degree of protection:
 - Per IEC/EN: IP66, IP67 and IP69K
 - Per UL/CSA: Type 1, 2, 3R, 4, 4X, 12, 12K.

Materials

Polyamide.

Mechanical endurance

Operating force: <0.5kg/1.1lb (actuator). Mechanical life: 5,000,000 cycles.

Mounting adapter

See page 7-20

Type: LPX AU120.

Actuators are installed through a Ø22mm/Ø0.87" drilling with a threaded fixing ring (Tmax = 2.3Nm/1.69lbft) also on the cover of LPZ control stations.

The mounting adapter directly snaps onto the actuator.

Contact elements

See page 7-20, 7-23 or 7-24

Type Termination

Front-mount types snap onto LPX AU120 mounting adapter (to purchase separately).

Up to 9 contacts can be fitted: 3 each on the left, middle and right, one behind the other.

They can also be fitted internally on the cover surface of LPZ control stations, up to 3 elements per actuator.

1NO	LPX C10	Screw
	LPX CF10	Faston
	LPX CS10	Spring clamp
1EM	LPX C10A	Screw
1NC	LPX C01	Screw
	LPX CF01	Faston
	LPX CS01	Spring clamp
1LB	LPX C01D	Screw

Base-mount types snap into LPZ control station base. See example on page 7-27.

Up to 3 contacts can be fitted per control station actuator.

- p - c - c - c - c - c - c - c - c - c				
	1NO	LPX CB10	Screw	
	1NC	LPX CB01	Screw	

All these actuators are standard supplied with action plug for middle contacts.

Certifications and compliance

Certifications obtained: UL Listed for USA and Canada, (cULus - File E93601), as Auxiliary Devices; EAC, CCC,

Compliant with standards: IEC/EN 60947-1, IEC/EN 60947-5-1, UL508, CSA C22.2 n° 14

0.027

Mushroom head pushbutton actuators



LPC B614...



LPC B674...



LPC B6344



LPC B6634



LPC B6644



LPC B684...

Order code	Colour	Qty per pkg	Wt
		n°	[kg]

SPRING RETURN.

Ø40mm/1.6" (without mounting adapter).

LPC B6142	Black	10	0.033
LPC B6143	Green	10	0.033
LPC B6144	Red	10	0.033
LPC B6145	Yellow	10	0.033
LPC B6146	Blue	10	0.033
Ø60mm/2.4" (withou	t mounting ad	apter).	
LPC B6162	Black	10	0.038
LPC B6163	Green	10	0.038
LPC B6164	Red	10	0.038
LPC B6165	Yellow	10	0.038

LATCH, PULL TO RELEASE

Ø40mm/1.6" (without mounting adapter).

For normal stopping.

LPC B6166

LPC B6742	Black	10	0.097		
For emergency stopp	For emergency stopping, ISO 13850 compliant.				
LPC B6744	Red	10	0.097		

10

LATCH, TURN TO RELEASE

Ø40mm/1.6" (without mounting adapter).

For normal stopping.

LPC B6342	Black	10	0.046	
LPC B6344	Red	10	0.046	

Ø30mm/1.2" (without mounting adapter). For emergency stopping, ISO 13850 compliant.

LPC B6634	Red	10	0.079			
Ø40mm/1 6" (without mounting adapter)						

For emergency stopping, ISO 13850 compliant.

LPC B6644	Red	10	0.079

LATCH, TURN KEY TO RELEASE

Ø40mm/1.6" (without mounting adapter). Key code n° 455. For normal stopping.

LPC B6842	Black	10	0.083
LPC B6842R ⊙	Black	1	0.083

For emergency stopping, ISO 13850 compliant.

LPC B6844	Red	10	0.083
LPC B6844RO	Red	1	0.083

• Versions with different key codes. Complete with the numeric code of the key. The following versions are available: 421E, 458A, 520E, 3131A, 3433E. Example of complete code: LPC B6844R 421E.

Normal operation of auto-monitor contact mounted on surface or on cover of control

In case of detachment of only the contact element and/or of the mounting adapter with contact element

With contact type LPX C01SM



Gontact. 3-.4 closes when the LPX AU120 mounting adapter and LPX AU120 mounting adapter and 2 LPX...SM contact are fitted correctly on the mushroom-head latch actuator.
Contact .1-2 in series does not change state.

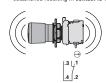




When the button is **fully pressed**, **contact .1-.2 opens** and remains in this state until the button is

released.
Contact .3-.4 in series does not change state.

If the contact LPX CO1SM detaches from the actuato If the contact LFA CO15M detaches from the actuator due to strong vibrations or shock, the equipment can be restored to operating state only when proper mounting of the contact with the actuator is reestablished resulting in contact .3-.4 closing.





With contact type LPX C02SM



Contact .3-.4 closes when the LPX AU120 mounting adapter and LPX...SM contact are fitted correctly on the mushroom-head latch actuator.

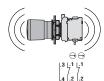
Both contacts .1-.2 in series do not change state.





When the button is fully pressed. both contacts .1-.2 open and remain in this state until the button is released. Contact .3-.4 in series does not

If the contact LPX C02SM detaches from the actuator due to strong vibrations or shock, the equipment can be restored to operating state only when proper mounting of the contact with the actuator is re-established resulting in contact .3-.4 closing.





Operational characteristics

- Any mounting position allowed
- Ambient conditions:
- Operating temperature: -25...+70°C
- Storage temperature: -40...+85°C
- Degree of protection:
 Per IEC/EN: IP66, IP67 and IP69K
 Per UL: Type 1, 2, 3R, 4, 4X, 12, 12K.

Materials

Polyamide.

Mechanical endurance

Operating force: <0.5kg/1.1lb (actuator).

Mechanical life:

- Mushroom head spring return buttons: 5,000,000 cycles
- Mushroom head latch buttons: 300,000 cycles.

Mounting adapter

See page 7-20.

0.038

Type: LPX AU120

Actuators are installed through a Ø22mm/Ø0.87" drilling with a threaded fixing ring (Tmax = 2.3Nm/1.69lbft) also on the cover of LPZ control stations.

The mounting adapter directly snaps onto the actuator.

Contact elements

See page 7-20, 7-23 or 7-24.

Type Termination

Front-mount types snap onto LPX AU120 mounting adapter (to purchase separately). For SPRING-RETURN types, up to 9 contacts can be fitted: 3 each on the left, middle and right, one behind the other.

For LATCH types, up to 4 contacts can be fitted. They can also be fitted internally on the cover surface of LPZ control stations, up to 3 elements per actuator.

1NO	LPX C10	Screw
	LPX CF10	Faston
	LPXCS10	Spring clamp
1EM	LPX C10A	Screw
1NC	LPX C01	Screw
	LPX CF01	Faston
	LPX CS01	Spring clamp
1LB	LPX C01D	Screw

Base-mount types snap into LPZ control station base. See example on page 7-27.

Up to 3 contacts can be fitted per control station actuator.

1NO	LPX CB10	Screw
1NC	LPX CB01	Screw

AUTO-MONITOR CONTACT with MUSHROOM-HEAD LATCH TYPES only: 2 elements max of this type can be mounted. Extra two contacts can be fitted on the right. Two elements per actuator can be fixed internally on the cover surface of LPZ control stations of which one automonitor type. No LED element can be installed.

Auto-monitor 1NC	LPX C01SM	Screw (2 stacked in the middle - LPX AU120 pos.1/3-4/6)
1NO	LPX C10	Screw (2 stacked on the right)
	LPX CF10	Faston (2 stacked on the right)
1NC	LPX C01	Screw (2 stacked on the right)
	LPX CF01	Faston (2 stacked on the right)

AUTO-MONITOR CONTACT with MUSHROOM-HEAD LATCH TYPES only: 2 elements max of this type can be mounted. Only one of this type per actuator can be fixed internally on the cover surface of LPZ control stations. No LED element can be installed.

Auto-monitor 2NC	LPX C02SM	Screw (2 stacked)

All these actuators are standard-supplied with action plug for middle contacts.

Certifications and compliance

Certifications obtained: UL Listed for USA and Canada, (cULus - File E93601), as Auxiliary Devices; EAC, CCC,

Double-touch actuators, spring return



LPC B71..



Symbols Qty Order code Colour Wt per pkg n° [kg]

Two flush pushbuttons (without mounting adapter). Both spring return.

LPC B7112	Black/Red	_	5	0.030
LPC B7113	Green/Red		5	0.030
LPC B7114	White/Black		5	0.030
LPC B7122	Black/Red	I-0	5	0.030
LPC B7123	Green/Red	I-0	5	0.030
LPC B7124	White/Black	I-0	5	0.030
LPC B7133	Green/Red	Start/Stop	5	0.030

One extended and one flush pushbuttons (without mounting adapter). Both spring return.

1 / 1	0			
LPC B7212	Black/Red	_	1	0.030
LPC B7213	Green/Red		5	0.030
LPC B7214	White/Black		1	0.030
LPC B7222	Black/Red	I-0	5	0.030
LPC B7223	Green/Red	I-0	5	0.030
LPC B7224	White/Black	I-0	1	0.030
LPC B7233	Green/Red	Start/Stop	5	0.030

Triple-touch actuators, spring return



LPC B73...

Order code	Symbols	Qty per pkg	Wt
		n°	[kg]
	1 11 11		

One middle extended buttons

(without mounting adapter). Spring return.			
LPC B7345	I	5	0.030
	STOP		
	Ш		
LPC B7355	†	5	0.030
	STOP		
	↓		
LPC B7365	_	5	0.030
	STOP		
	3107		
	-		
LPC B7375	7	5	0.030
	STOP		

Operational characteristics

- Any mounting position allowed
- Ambient conditions:

- Operating temperature: -25...+70°C
 Storage temperature: -40...+85°C

 Degree of protection:
 Per IEC/EN: IP66, IP67 and IP69K
 Per UL: Type 1, 2, 3R, 4, 4X, 12, 12K.

Materials

Polyamide.

Mechanical endurance

Operating force: <0.5kg/1.1lb (actuator). Mechanical life: 1,000,000 cycles.

Mounting adapter

See page 7-20. Type: LPX AU120.

Actuators are installed through a Ø22mm/Ø0.87" drilling with a threaded fixing ring (Tmax = 2.3Nm/1.69lbft) also on the cover of LPZ control stations.

The mounting adapter directly snaps onto the actuator.

Contact elements See page 7-20, 7-23 or 7-24.

Туре	Termination
------	-------------

Front-mount types snap onto LPX AU120 mounting adapter (to purchase separately).

For DOUBLE-TOUCH actuators, up to 6 contacts can be fitted: 3 on the left, 3 on the right.

For TRIPLE-TOUCH actuators, up to 9 contacts can be fitted: 3 each on the left, middle and right, one behind the other. They can also be fitted internally on the cover surface of LPZ control stations: 2 for double-touch and 3 elements for triple-touch.

1NO	LPX C10	Screw
	LPX CF10	Faston
	LPXCS10	Spring clamp
1EM	LPX C10A	Screw
1NC	LPX C01	Screw
	LPX CF01	Faston
	LPX CS01	Spring clamp
1LB	LPX C01D	Screw

Base-mount types snap into LPZ control station base.

See example on page 7-27.
For DOUBLE-TOUCH actuators, 2 contacts need to be fitted, one on the left and one on the right. For TRIPLE-TOUCH actuators, 3 contacts need to be

fitted: one each on the left, middle and right.

		•
1NO	LPX CB10	Screw
1NC	LPX CB01	Screw

Certifications and compliance

Certifications obtained: UL Listed for USA and Canada, (cULus - File E93601), as Auxiliary Devices; EAC, CCC,

PLatinum Ø22mm series

Selector switch actuators



	4	•
 or c	14	

Order code	Type of positions	Qty per pkg	Wt
		n°	[kg]
2 position (without	mounting adapter).		
LPC \$120		10	0.037
LPC \$121	∇	10	0.037
3 position (without	mounting adapter).		
LPC \$130	\vee	10	0.037
LPC \$131	W	10	0.037
LPC \$132	\bigcirc	10	0.037
LPC \$133	1	10	0.037

Selector switch actuators long lever



LPC S2...

Order code	Type of positions	Qty per pkg	Wt
		n°	[kg]
2 position (without	mounting adapter).		
LPC \$220	<u> </u>	10	0.040
LPC S221	\Diamond	10	0.040
3 position (without	mounting adapter).		
LPC \$230	\downarrow	10	0.040
LPC S231	4	10	0.040
LPC S232	\checkmark	10	0.040
LPC S233	V)	10	0.040

Type of position Qty

per pkg

Wt

[kg]

Order code

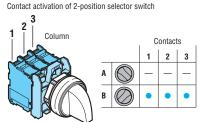
Selector switch actuators



		"	[Iv9]		
2 position (without	2 position (without mounting adapter).				
LPC \$320	• ,	10	0.060		
LPC S320R€		1	0.060		
LPC S321	• •	10	0.060		
LPC S321R€		1	0.060		
LPC S340	•,-,	10	0.060		
LPC S340R€		1	0.060		
3 position (without	mounting adapter).				
LPC \$330	•	10	0.060		
LPC S330RO		1	0.060		
LPC S331	• • •	10	0.060		
LPC S331R€	\bigvee	1	0.060		
LPC \$332@	• 12	10	0.060		
LPC \$332R ⊙ ❷		1	0.060		
LPC \$333@	\	10	0.060		
LPC \$333R ⊙ ❷		1	0.060		
LPC S350	<u> </u>	10	0.060		
LPC S350R€	₩	1	0.060		
LPC S360	(1)	10	0.060		
LPC S360R€	V-*	1	0.060		
LPC S370@	\$	10	0.060		
LPC \$370R@	\\\\\\\\\\\\\\\\\\\\\\\\\\\\\\\\\\\\\\	1	0.060		
LPC \$380@	6.2	10	0.060		
LPC S380R@@	`\\\	1	0.060		
LPC \$390@	• 10	10	0.060		
LPC S390R⊕@		1	0.060		

Versions with different key codes. Complete with the numeric code of the key. The following versions are available: 421E, 458A, 520E, 3131A, 3433E. Example of complete code: LPC S320 R421E. Available only on specific request

Contact activiation of 3-position selector switch



1 Column		C	ontact	s
		1	2	3
	A	•	•	_
	В	_	_	_
	C	_	•	•

Operational characteristics

- Any mounting position allowed
- Standard key types supplied with key code n° 455 Ambient conditions:
- Operating temperature: -25...+70°C
 Storage temperature: -40...+85°C

- Degree of protection:
 Per IEC/EN: IP66, IP67 and IP69K
 Per UL: Type 1, 2, 3R, 4, 4X, 12, 12K.

Materials

Polyamide.

Mechanical endurance

Mechanical life: 1,000,000 cycles.

Mounting adapter

See page 7-20.

Type: LPX AU120.

Actuators are installed through a Ø22mm/Ø0.87" drilling with a threaded fixing ring (Tmax = 2.3Nm/1.69lbft) also on the cover of LPZ control stations.

The mounting adapter directly snaps onto the actuator.

Contact elements

See page 7-20, 7-23 or 7-24.

Type		Termination

Front-mount types snap onto LPX AU120 mounting adapter (to purchase separately). Up to 6 contacts can be fitted: 2 each on the left, middle and right or 3 each on the left and right, one behind the other.

They can also be fitted internally on the cover surface of LPZ control stations, up to 3 elements per actuator.

1NO	LPX C10	Screw
	LPX CF10	Faston
	LPXCS10	Spring clamp
1EM	LPX C10A	Screw
1NC	LPX C01	Screw
	LPX CF01	Faston
	LPX CS01	Spring clamp
1LB	LPX C01D	Screw

Base-mount types snap into LPZ control station base. See example on page 7-27.

Up to 3 contacts can be fitted per control station actuator.

1NO	LPX CB10	Screw
1NC	LPX CB01	Screw

Activation of the middle contacts is coupled to the side contacts; the relative mechanism pins are standard supplied.



The middle contact activation, with respect to the right and left side contact, can be changed by the user, if required, by removing one or both mechanism pins. Consult the relative instructions available online in the Downloads section at www.LovatoElectric.com.

Type of position

Maintained position.

Spring return position.

· Key extraction position.

Rotation angles

2 position

3 position



Special versions Versions with coloured keys are available upon request. Consult Customer Service; see contact details on inside front cover.

Certifications and compliance

Certifications obtained: UL Listed for USA and Canada, (cULus - File E93601), as Auxiliary Devices; EAC, CCC,



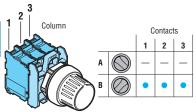
Selector switch actuators knob



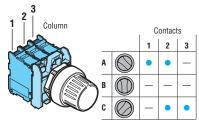


Order code	Type of positions	Qty per pkg	Wt
		n°	[kg]
2 position (without	mounting adapter)		
LPC \$420	<u> </u>	10	0.037
LPC \$421	♡	10	0.037
3 position (without mounting adapter).			
LPC \$430	\vee	10	0.037
LPC \$431	4	10	0.037
LPC \$432	\Box	10	0.037
LPC S433	1	10	0.037

Contact activation of 2-position selector switch



Contact activation of 3-position selector switch



Operational characteristics

Any mounting position allowed Ambient conditions:

• Operating temperature: -25...+70°C

• Storage temperature: -40...+85°C

Degree of protection:
 Per IEC/EN: IP66, IP67 and IP69K
 Per UL: Type 1, 2, 3R, 4, 4X, 12, 12K.

Materials

Mechanical endurance

Mechanical life: 1,000,000 cycles.

Mounting adapter

See page 7-20. Type: LPX AU120.

Actuators are installed through a Ø22mm/Ø0.87" drilling with a threaded fixing ring (Tmax = 2.3Nm/1.69lbft) also on the cover of LPZ control stations.

The mounting adapter directly snaps onto the actuator.

Contact elements

See page 7-20, 7-23 or 7-24.

Termination Front-mount types snap onto LPX AU120 mounting

adapter (to purchase separately). Up to 6 contacts can be fitted: 2 each on the left, middle and right or 3 each on the left and right, one behind the other.

They can also be fitted internally on the cover surface of LPZ control stations, up to 3 elements per actuator.

1NO	LPX C10	Screw
	LPX CF10	Faston
	LPXCS10	Spring clamp
1EM	LPX C10A	Screw
1NC	LPX C01	Screw
	LPX CF01	Faston
	LPX CS01	Spring clamp
1LB	LPX C01D	Screw

Base-mount types snap into LPZ control station base. See example on page 7-27.

Up to 3 contacts can be fitted per control station actuator.

1NO	LPX CB10	Screw
1NC	LPX CB01	Screw

Activation of the middle contacts is coupled to the side contacts; the relative mechanism pins are standard supplied.



The middle contact activation, with respect to the right and left side contact, can be changed by the user, if required, by removing one or both mechanism pins. Consult the relative instructions available online in the Downloads section at www.LovatoElectric.com.

Type of position

Maintained position.

Spring return position.

Rotation angles

2 position



Certifications and compliance

Certifications obtained: UL Listed for USA and Canada, (cULus - File E93601), as Auxiliary Devices; EAC, CCC (pending), RINA (pending).

PLatinum Ø22mm series

Illuminated button actuators, spring return



LPC BL10...



LPC BL20...

Order code	Colour	Qty	Wt
		per pkg	
		n°	[kg]
Flush (without m	ounting adapter). Spring	g return.	
LPC BL103	Green	10	0.025
LPC BL104	Red	10	0.025
LPC BL105	Yellow	10	0.025
LPC BL106	Blue	10	0.025
LPC BL107	Transparent	10	0.025
Extended (withou	t mounting adapter). Sp	oring return.	
LPC BL203	Green	10	0.027
LPC BL204	Red	10	0.027
LPC BL205	Yellow	10	0.027
LPC BL206	Blue	10	0.027
LPC BL207	Transparent	10	0.027

Illuminated push-push button actuators



LPC QL10...



LPC QL20...

Order code	Colour	Qty per pkg	Wt
		n°	[kg]

Flush (without mounting adapter).

Push on-push off.

LPC QL1030	Green	10	0.025
LPC QL1040	Red	10	0.025
LPC QL1050	Yellow	10	0.025
LPC QL1060	Blue	10	0.025
LPC QL1070	Transparent	10	0.025

Extended (without mounting adapter).

Push on-push off.

LPC QL2030	Green	10	0.027	
LPC QL2040	Red	10	0.027	
LPC QL2050	Yellow	10	0.027	
LPC QL2060	Blue	10	0.027	
LPC QL207€	Transparent	10	0.027	

Use contact elements LPX C10A (EM) and LPXC01 (NC) only.
Contact elements LPX C10 (NO) and LPX C01D (LB) cannot be fitted on these actuators.

Illuminated mushroom head button actuators



LPC BL614...



LPC BL664...

SPRING RETURN.

Ø40mm/1.6" (without mounting adapter).

LPC BL6143	Green	10	0.035
LPC BL6144	Red	10	0.035
LPC BL6145	Yellow	10	0.035
LPC BL6146	Blue	10	0.035
LPC BL6148	White	1	0.035

LATCH, TURN TO RELEASE.

Ø40mm/1.6" (without mounting adapter).

For normal stonning

Tot normal stopping.				
LPC BL6643	Green	1	0.040	
LPC BL6645	Yellow	1	0.040	
LPC BL6646 Blue		1	0.040	
For emergency stopping, ISO 13850 compliant.				
LPC BL6644	Red	10	0.040	

Operational characteristics

- Any mounting position allowed
- Ambient conditions:
- Operating temperature: -25...+70°C
- Storage temperature: -40...+85°C
- Degree of protection:
- Per IEC/EN: IP66, IP67 and IP69K
 Per UL: Type 1, 2, 3R, 4, 4X, 12, 12K.

Materials

Polyamide.

Mechanical endurance

Operating force: <0.5kg/1.1lb (actuator). Mechanical life:

- Spring-return actuators: 5,000,000 cycles
- Push-push actuators: 500,000 cycles
- Spring-return mushroom-head actuator: 5,000,000
- Latch mushroom-head actuators: 300,000 cycles.

Mounting adapter

See page 7-20.

Type: LPX AU120.

Actuators are installed through a Ø22mm/Ø0.87" drilling with a threaded fixing ring (Tmax = 2.3Nm/1.69lbft) also on the cover of LPZ control stations.

The mounting adapter directly snaps onto the actuator.

Contact elements for illuminated spring-return and mushroom-head latch actuators

See page 7-20, 7-23 or 7-24.

Туре		Termination		

Front-mount types snap onto LPX AU120 mounting adapter (to purchase separately).

For TYPES LPC BL1/BL2/BL61...up to 6 contacts can be fitted: 3 each on the left and right, one behind the other. For TYPES LPC BL66...up to 4 contacts can be fitted: 2 each on the left and right, one behind the other. They can also be fitted internally on the cover surface of LPZ control stations, up to 2 elements per actuator in addition to the LED element in the middle position.

1NO		LPX C10	Screw
		LPX CF10	Faston
		LPX CS10	Spring clamp
18	EM	LPX C10A	Screw
1NC	LPX C01	Screw	
		LPX CF01	Faston
		LPX CS01	Spring clamp
11	_B	LPX C01D	Screw

Base-mount types snap into LPZ control station base. See example on page 7-27.

Up to 2 contacts can be fitted per control station actuator

	in addition to the LED element in the middle position.			
1NO LPX CB10			Screw	
1NC LPX CB01		LPX CB01	Screw	

Contact elements for illuminated push-push button actuators

See page 7-20.

Type: LPX C10A (1EM)
LPX C01 (1NC)
Contacts snap onto LPX AU120 adapter and also internally on the cover surface of LPZ control stations. Up to 4 contacts can be fitted: 2 each on the left and right, one behind the other; up to 2 elements per control station actuator in addition to the LED element in the middle position.

LED light elements

See pages 7-22 to 24.

Certifications and compliance

Certifications obtained: UL Listed for USA and Canada, (cULus - File E93601), as Auxiliary Devices; EAC, CCC,

Double-touch actuators, spring return, white indicator



LPC BL71...



LPC BL72...

Order code Colour Symbol Wt Qtv per pkg n° [kg]

Two flush pushbuttons (without mounting adapter). Both spring return.

LPC BL7112	Black/Red	_	5	0.030
LPC BL7113 Green/Red		_	5	0.030
LPC BL7114 White/Black		_	1	0.030
LPC BL7122	Black/Red	I-0	5	0.030
LPC BL7123	Green/Red	I-0	5	0.030
LPC BL7124	White/Black	I-0	5	0.030
LPC BL7133	Green/Red	Start/Stop	5	0.030

One extended and one flush pushbuttons (without mounting adapter). Both spring return

LPC BL7212	Black/Red	_	1	0.030
LPC BL7213	Green/Red	_	5	0.030
LPC BL7214	White/Black	_	1	0.030
LPC BL7222	Black/Red	I-0	1	0.030
LPC BL7223	Green/Red	I-0	5	0.030
LPC BL7224	White/Black	I-0	5	0.030
LPC BL7233	Green/Red	Start/Stop	5	0.030

Illuminated selector switch actuators



LPC SL1.

	Order code	Colour	Type of positions	Qty per pkg.	Wt
				n°	[kg]
O a service of the se					

2 position	(without	mounting	adapter)	
------------	----------	----------	----------	--

- h				
LPC SL1203	Green		10	0.025
LPC SL1204	Red		10	0.025
LPC SL1205	Yellow		10	0.025
LPC SL1206	Blue		10	0.025
LPC SL1208	White		10	0.025
LPC SL1213	Green		10	0.025
LPC SL1214	Red	V.	1	0.025
LPC SL1215	Yellow		1	0.025
LPC SL1216	Blue		1	0.025
LPC SL1218	White		10	0.025
3 position (without mounting adapter)				

10

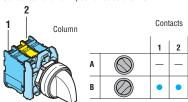
0.025

3 position	(without	mounting	adapter).
------------	----------	----------	-----------

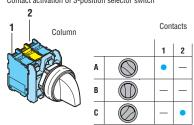
LPC SL1303 Green

LI 0 0L 1000	arcon		10	0.020
LPC SL1304	Red	\forall	10	0.025
LPC SL1305	Yellow		10	0.025
LPC SL1306	Blue		10	0.025
LPC SL1308	White		10	0.025
LPC SL1313	Green	<10	10	0.025
LPC SL1314	Red	4	1	0.025
LPC SL1315	Yellow		1	0.025
LPC SL1316	Blue		1	0.025
LPC SL1318	White		10	0.025
LPC SL1323	Green		10	0.025
LPC SL1324	Red	\overline{V}	1	0.025
LPC SL1325	Yellow		1	0.025
LPC SL1326	Blue		1	0.025
LPC SL1328	White		10	0.025
LPC SL1333	Green	. 15.	10	0.025
LPC SL1334	Red	1/	1	0.025
LPC SL1335	Yellow		1	0.025
LPC SL1336	Blue		1	0.025
LPC SL1338	White		10	0.025
_				

Contact activation of 2-position selector switch



Contact activation of 3-position selector switch



Operational characteristics

- Any mounting position allowed
- Ambient conditions:
- Operating temperature: -25...+70°C
- Storage temperature: -40...+85°C
- Degree of protection:
- Per IEC/EN: IP66, IP67 and IP69K
 Per UL: Type 1, 2, 3R, 4, 4X, 12, 12K.

Polyamide.

Mechanical endurance

Operating force: <0.5kg/1.1lb (actuator). Mechanical life:

- Double-touch: 1,000,000 cycles.
- Selector switches: 1,000,000 cycles.

Mounting adapter

See page 7-20.

Type: LPX AU120.

Actuators are installed through a Ø22mm/Ø0.87" drilling with a threaded fixing ring (Tmax = 2.3Nm/1.69lbft) also on the cover of LPZ control stations.

The mounting adapter directly snaps onto the actuator.

Contact elements

See page 7-20, 7-23 or 7-24.

	1
Type	Termination
	1 1 D)(111400 1;

Front-mount types snap onto LPX AU120 mounting adapter (to purchase separately). For DOUBLE-TOUCH TYPES, up to 6 contacts can be

fitted: 3 each on the left and right, one behind the other. For SELECTOR SWITCHES, up to 4 contacts can be fitted: 2 each on the left and right, one behind the other. They can also be fitted internally on the cover surface of LPZ control stations, up to 2 elements per actuator in addition to the LED element in the middle position.

1NO	LPX C10	Screw
	LPX CF10	Faston
	LPX CS10	Spring clamp
1EM	LPX C10A	Screw
1NC	LPX C01	Screw
	LPX CF01	Faston
	LPX CS01	Spring clamp
1LB	LPX C01D	Screw

Base-mount types snap into LPZ control station base. See example on page 7-27.

Up to 2 contacts can be fitted per control station actuator in addition to the LED element in the middle position.

1NO	LPX CB10	Screw
1NC	LPX CB01	Screw

Selector switch type of positions

Maintained position.

V Spring return position.

Selector switch rotation angles

2 position



LED light elements

See pages 7-22 to 7-24.

Certifications and compliance

Certifications obtained: UL Listed for USA and Canada, (cULus - File E93601), as Auxiliary Devices; EAC, CCC,

PLatinum Ø22mm series

Pilot light heads



П	D	1			
ᆫ	г	ᆫ	٠	٠	٠

Order code	Colour	Qty per pkg	Wt
		n°	[kg]
Without mount	ing adapter.		
LPL 3	Green	10	0.024
LPL 4	Red	10	0.024
LPL 5	Yellow	10	0.024
LPL 6	Blue	10	0.024
LPL 7	Transparent	10	0.024
LPL 1187	Transparent 4 0	10	0.024

• With symbol indicating dangerous voltage (IEC/EN 60417 5036-a).

Rated auxi- LED

Operational characteristics

- Any mounting position allowed
- Ambient conditions:
- Operating temperature: -25...+70°C
- Storage temperature: -40...+85°C
- Degree of protection:
 Per IEC/EN: IP66, IP67 and IP69K
 Per UL: Type 1, 2, 3R, 4, 4X, 12, 12K.

Materials

Polyamide.

Mounting adapter See page 7-20. Type: LPX AU120.

Pilot light heads are installed through a Ø22mm/Ø0.87" drilling with a threaded fixing ring (Tmax = 2.3Nm/ 1.69lbft) also on the cover of LPZ control stations, with LED element in central position.

The mounting adapter directly snaps onto the actuator.

LED light elements

See pages 7-20 to 7-24.

Certifications and compliance

Certifications obtained: UL Listed for USA and Canada, (cULus - File E93601), as Auxiliary Devices; EAC, CCC, RINA.

Compliant with standards: IEC/EN 60947-1, IEC/EN 60947-5-1, UL508, CSA C22.2 n° 14.

LED integrated monoblock pilot lights steady light





Order code

LPM...

	liary supply colour voltage			
			n°	[kg]
LPM LA3	12VAC/DC	Green	10	0.021
LPM LA4		Red	10	0.021
LPM LA5		Yellow	10	0.021
LPM LA6		Blue	10	0.021
LPM LA7		Transparent	10	0.021
LPM LB3	24VAC/DC	Green	10	0.021
LPM LB4		Red	10	0.021
LPM LB5		Yellow	10	0.021
LPM LB6		Blue	10	0.021
LPM LB7		Transparent	10	0.021
LPM LD3	48VAC/DC	Green	10	0.021
LPM LD4		Red	10	0.021
LPM LD5		Yellow	10	0.021
LPM LD6		Blue	10	0.021
LPM LD7		Transparent	10	0.021
LPM LE3	110VAC	Green	10	0.024
LPM LE4		Red	10	0.024
LPM LE5		Yellow	10	0.024
LPM LE6		Blue	10	0.024
LPM LE7		Transparent	10	0.024
LPM LM3	230VAC	Green	10	0.024
LPM LM4		Red	10	0.024
LPM LM5		Yellow	10	0.024
LPM LM6		Blue	10	0.024
LPM LM7		Transparent	10	0.024

Qty

Wt

Operational characteristics

- Nominal frequency: 50-60Hz
- Supply voltage: 12VAC/DC, 24VAC/DC, 48VAC/DC, 110VAC, 230VAC (-15%...+10% Ue)
 Consumption: ≤20mA
- Installed through a Ø22mm/Ø0.87" drilling with a threaded fixing ring (Tmax = 2.3Nm/1.69lbft) also on cover of LPZ control stations
- Electrical life: >30,000 hours
- Screw termination
- Side cable entry
- Maximum tightening torque: 0.8Nm
- Ambient conditions:
 - Operating temperature: -5...+40°C
- Degree of protection:
- per IEC/EN: IP66, IP67 and IP69K on front; IP20 at rear
- per UL: Type 1, 2, 3R, 4, 4X, 12, 12K on front.

Materials Polyamide.

Maximum conductor cross section

1 or 21.5mm² or AWG16 cables.

Wiring diagram



Certifications and compliance

Certifications obtained: cULus (pending), EAC, CCC

Monoblock potentiometers





Order code	Resistance value	Qty per pkg.	Wt
		n°	[kg]
LPC PA001	1kΩ	10	0.040
LPC PA002	2.5kΩ	10	0.040
LPC PA005	5kΩ	10	0.040
LPC PA010	10kΩ	10	0.040
LPC PA050	50kΩ	10	0.040
LPC PA100	100kΩ	10	0.040
LPC PA500	500kΩ	10	0.040

General characteristics

Monoblock potentiometers are typically used for regulating the parameters of many devices (e.g. the speed of the electric motors through static converters).

The monoblock body design permits direct use of the potentiometer by panel fitting with fixing ring and subacquart tightering of cobles into the built in terminal. subsequent tightening of cables into the built-in terminal

The potentiometer is made with Cermet technology, which ensures stable, constant resistance values over time. The, UL-certified, range is made for resistance values from 1 to $500k\Omega$. All potentiometers are IP66, IP67, IP69K and UL Type 4X, which means that they can be used in demanding ambient conditions.

Operational characteristics

- Rated insulation voltage Ui: 250VAC
 Impulse withstand units. Impulse withstand voltage Uimp: 4kV
- Potentiometer included in the product
 Monoblock body with 1-turn graduated scale
- Any fitting position permitted
- Installed through a Ø22mm/Ø0.87" drilling with a threaded fixing ring (Tmax = 2.3Nm/1.69lbft) also on the cover of LPZ control stations
- Resistive material: cermet
- Operation: linear
- Resistance tolerance: ±10%
- Max. power: 1W (70°C)
- Mechanical endurance: 25,000 operations
- Mechanical travel: 290°
- Side cable entry
- Ambient conditions:
- Operating temperature: -25...+70°C
- Storage temperature: -40...+85°C

 Degree of protection:
- - Per IEC/EN: IP66, IP67 and IP69K on front

 - Per IEC/EN: IP20 at rear
 Per UL: Type 1, 2, 3R, 4, 4X, 12, 12K on front.

Materials Polyamide.

Maximum conductor cross section

Screw terminal connections with three separate connections:

- Min. cable 0.5mm² / AWG24
 Max. cable 2.5mm² / AWG14
- Maximum tightening torque: 0.5Nm/0.37lbft
- Flat-head screwdriver: 0.6x3.5mm/0.02x0.14".

Certifications and compliance

Certifications obtained: cULus, EAC, CCC (pending), RINA

PLatinum Ø22mm series

Monoblock buzzers









	Continuous or pulse tone, IP40 version.					
LPC ZSA 915VAC/DC 90 1				1	0.020	
	LPC ZSB	1830VAC/DC	90	1	0.020	
	LPC ZSE	85140VAC/DC	90	1	0.020	
LPC ZSM 185265VAC/DC 90 1 0.					0.020	
	Continuous or nulse tone ID66 ID67 ID60K III Type 4Y					

Sound

intensity

at 2800Hz

[dB/10cm]

Wt

[kg]

Qtv

per

pkg

n°

Qty Wt

[kg]

0.018

0.018

0.018

0.026

Continuous or pulse tone, IP66, IP67, IP69K, UL Type 4X

LPC ZSAIP	915VAC/DC	80	1	0.020
LPC ZSBIP	1830VAC/DC	80	1	0.020
LPC ZSEIP	85140VAC/DC	80	1	0.020
LPC ZSMIP	185265VAC/DC	80	1	0.020





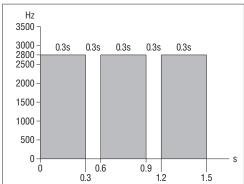
LPC ZS...IP

Pulse-tone sound graph

Order code

Voltage

[V]



General characteristics

Monoblock buzzers are used as sound indicators in automation systems and on-board machinery in the

automation systems and on-board machinery in the production processes.
Long life, low consumption values, compact size and the use of materials, in accordance with the North American market, are the main features of this product.

- Operational characteristics

 Rated frequency: 50...60Hz

 Supply voltage: 9..15VAC/DC, 18..30VAC/DC, 85..140VAC/DC, 185..265VAC/DC
- 85..140VAC/DC, 185..265VAC/DC
 Maximum absorption: 20mA-0.30W (type
 9..15VAC/DC), 15mA-0.40W (type 18..30VAC/DC),
 5.5mA-0.80W (type 85..140VAC/DC), 3.5mA-0.95W
 (type 185..265VAC/DC)
 Minimum activation voltage: >4V (type 9..15VAC/DC),
 >8V (type 18..30VAC/DC), >15V (type 9..15VAC/DC),
- 85..140VAC/DC), >25V (type 185..265VAC/DC)
- Impulse withstand voltage Uimp: 4kV
- Installed through a Ø22mm/Ø0.87" drilling with a threaded fixing ring (Tmax = 2.3Nm/1.69lbft) also on the cover of LPZ control stations

 Service life: 30,000 hours (permanently powered)
 Side cable entry

- Ambient conditions:
- Operating temperature: -25...+70°C

- Storage temperature: -40...+85°C
 Degree of protection (type LPC ZS...IP):
 per IEC/EN: IP66, IP67, IP69K on front and IP20 at
- per UL: Type 1, 2, 3R, 4, 4X, 12, 12K on front.

Materials

Polyamide

Maximum conductor cross section

Screw terminal connections with three separate connections:

- Min. cable 0.5mm² / AWG24
- Max. cable 2.5mm² / AWG14
- Maximum tightening torque: 0.5Nm/0.37lbft
- Flat-head screwdriver: 0.6x3.5mm/0.02x0.14".

Certifications and compliance

Certifications obtained: cULus, EAC, CCC (pending), RINA

Compliant with standards: IEC/EN 60947-1, IEC/EN 60947-5-1, UL508, CSA C22.2 n° 14.

USB and RJ45 communication interfaces

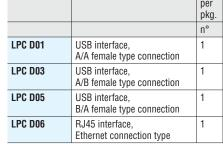


LPC D03



LPC D05

Order code



Description

General characteristics
USB and RJ45 communication interface connectors are used in industrial environments, which in recent years have seen an increase in the number of connections between machines, production lines, equipment and measuring instruments. These interfaces provide the transmission of data in both directions between the various devices

Operational characteristics

- Rated insulation voltage for LPCD01, LPCD03, LPCD05: 5VAC/DC
- Rated insulation voltage for LPCD06: 24VAC Interface mechanical endurance: ≥750 insertions
- Installed through a Ø22mm/Ø0.87" drilling with a threaded fixing ring (Tmax = 2.3Nm/1.69lbft) also on the cover of LPZ control stations
- Transmission characteristics for LPCD01, D03, D05: 5Gbps (625MB/sec)
 Transmission characteristics for LPCD06: 10 Gigabit Ethernet IEEE 802.3an-2006
- Rated current for LPCD01, LPCD03, LPCD05: 1.8A
- Rated current for LPCD06: 1.5A Insulation resistance: ≥100M0hm
- Contact resistance for LPCD01, LPCD03, LPCD05: ≤30m0hm
- Contact resistance for LPCD06: ≤40m0hm
- USB connector class: 3.0 (backward compatible with USB class 2.0)
- Ambient conditions:
- Operating temperature: -25...+70°C
- Storage temperature: -40...+85°C

- Degree of protection:
 Per IEC/EN: IP65 on front (with cap mounted)
 Per IEC/EN: IP20 at rear
 Per UL: Type 1, 2, 3R, 4, 4X, 12, 12K on front (with cap mounted)

Materials

Polyamide.

Certifications and compliance

Certifications obtained: cULus, EAC, CCC (pending), RINA



Accessories and spare parts







LPX P01





LPX B104



LPX B203



LPX BL105



Order code	Description	Qty per pkg.	Wt
			[kg]
LPX A127	Transparent diffuser for double-touch buttons	10	0.001
LPX A130	Threaded plug for unused drilled holes (grey)	10	0.007
LPX A140	Action plug for centre contact	50	0.001
LPX A150	Rod for mechanical reset button (I=150mm)	10	0.006
LPX A170	Spare standard key set for selector switches or mushroom-head buttons, key code n° 455	10	0.008
LPX A170R€	Spare key set for selector switches or mushroom head buttons, LPCR type	1	0.008
LPX AU00	Threaded ring for actuator fixing	20	0.002
LPX P01	M20 cable gland with threaded ring for LPZ control stations	50	0.012
LPX BO	Flush-extended spring return actuator with no cap	10	0.013
LPX B3	Shrouded spring return actuator with no cap	10	0.014
LPX Q0	Flush-extended push-push actuator with no cap	10	0.013
LPX QLO	Illuminated flush-extended push-push actuator with no lens	10	0.013
Flush cap for spring	j-return actuators.		
LPX B102	Black	10	0.002
LPX B103	Green	10	0.002
LPX B104	Red	10	0.002
LPX B105	Yellow	10	0.002
LPX B106	Blue	10	0.002
LPX B108	White	10	0.002
Extended cap for spring-return actuators.			
LPX B202	Black	10	0.003
LPX B203	Green	10	0.003
			0.005

LPX B204	Red	10
LPX B205	Yellow	10
LPX B206	Blue	10
LPX B208	White	10

0.003 0.003 0.003

0.003

Flush lens for illuminated spring-return actuators .

LPX BL103	Green	10	0.002
LPX BL104	Red	10	0.002
LPX BL105	Yellow	10	0.002
LPX BL106	Blue	10	0.002
LPX BL107	Transparent	10	0.002

Extended lens for illuminated spring-return actuators.

LPX BL203	Green	10	0.003
LPX BL204	Red	10	0.003
LPX BL205	Yellow	10	0.003
LPX BL206	Blue	10	0.003
LPX BL207	Transparent	10	0.003

[•] Versions with different key code. Complete with the numeric code of the key. The following versions are available: 421E, 458A, 520E, 3131A, 3433E Example of complete code: LPX A170R421E.

Accessories and spare



parts

LPX AU100







LPX AU158



8 LM2T A185



LPX AU159



LPX DIN

Order code	Description	Qty per pkg.	Wt
		n°	[kg]
LPX AU100	Label holder for engraved plastic LPX AU109 label	50	0.001
LPX AU109	Engravable silver plastic label to use with LPX AU100 holder	50	0.002
LPX AU105	Label holder for engraved plastic LPX AU108 label	50	0.003
LPX AU108	Engravable silver plastic label to use with LPX AU105 holder	50	0.002
LPX AU1300	Rubber boot for flush button LPC B1/BL1/R1	10	0.006
LPX AU1400	Rubber boot for buttons LPC B2/3, LPC BL2 and LPC R2	10	0.009
LPX AU157	Rubber boot for double and triple-touch buttons, transparent	10	0.007
LPX AU167@®	Rubber boot for mushroom head buttons LPC B63/B66/B67/ BL66 transparent	10	0.012
LPX AU158@@	Padlockable protection, Ø5-8mm locks or buttons LPC B66/B67/ B68/BL664; for LPC B634 Ø5-6mm/0.2-0.24" locks only.	10	0.005
LPX AU159@@	Shroud for buttons LPC B63, LPC B66/67/68/BL666	10	0.010
LPX DIN	Adapter for mounting LPC buttons on DIN rail 35mm/1.38" wide (2 modules)	10	0.008
Other accessories			

for fixing ring fitting, metal

Pro flush and extended push buttons, complete the order code by adding the digit of the required colour:

2 (black); 3 (green); 4 (red); 5 (yellow); 6 (blue); 7 (transparent); 8 (white). For illuminated push buttons, add only digit 7 (transparent).

Cannot be used when LPX AU100 or LPX AU105 is fitted.

Cannot be used when LPX AU158 is fitted.

Ø30mm/1.2" hole size adapter set for 22mm/

0.87" (use 2 per hole)

shroud for knob type only

Socket spanner/wrench

Yellow selector protection | 10

0.002

0.004

0.184

8 LM2T A161

8 LM2T A185

8 LM2T A200



Labels with text for LPX AU100 legend holder

STOP

8 LM2T AGB230

Order code	Text	Qty per pkg	Wt
		n°	[kg]
General use.			
8 LM2T AU206	Blank for writing	50	0.001
8 LM2T AU207	Sheet with 108 labels for laser printing •	10	0.005
8 LM2T AU208 ⊕	Sheet with 108 customized text	10	0.005
8 LM2T AGB210	LATCH	50	0.001
8 LM2T AGB211	OPEN	50	0.001
8 LM2T AGB212	STOP	50	0.001
8 LM2T AGB213	GENERAL STOP	50	0.001
8 LM2T AGB214	STOP RESET	50	0.001
8 LM2T AGB215	FORWARD	50	0.001
8 LM2T AGB216	CLOSE	50	0.001
8 LM2T AGB217	RIGHT	50	0.001
8 LM2T AGB218	LOWER	50	0.001
8 LM2T AGB219	DEACTIVATED	50	0.001
8 LM2T AGB220	EMERGENCY	50	0.001
8 LM2T AGB221	OFF	50	0.001
8 LM2T AGB222	REVERSE	50	0.001
8 LM2T AGB223	ON	50	0.001
8 LM2T AGB237	TRIP	50	0.001
8 LM2T AGB224	SLOW	50	0.001
8 LM2T AGB225	START	50	0.001
8 LM2T AGB226	RESET	50	0.001
8 LM2T AGB226	RESET	50	0.001
8 LM2T AGB227	RAISE	50	0.001
8 LM2T AGB228	LEFT	50	0.001
8 LM2T AGB229	POWER ON	50	0.001
8 LM2T AGB225	START	50	0.001
8 LM2T AGB230	STOP	50	0.001
8 LM2T AGB214	STOP-RESET	50	0.001
8 LM2T AGB231 For selector switch	FAST	50	0.001
8 LM2T AI232	ARR-MAR	50	0.001
8 LM2T Al233	AUTO-MAN	50	0.001
8 LM2T Al234	AUTO-MAN	50	0.001
8 LM2T AI242	MAN-O-AUTO	50	0.001
8 LM2T AI242	FWD-0-REV	50	0.001
8 LM2T AI236	ON - OFF.	50	0.001
8 LM2T AI230	MAN-AUTO	50	0.001
8 LM2T AGB232	STOP-START	50	0.001
8 LM2T AGB236	OFF-ON	50	0.001
International labels			
8 LM2T AU200	0	50	0.001
8 LM2T AU201	1	50	0.001
8 LM2T AU202	II	50	0.001
International labels for selector switches.			
8 LM2T AU203	0-1	50	0.001
8 LM2T AU204	1-11	50	0.001
8 LM2T AU205	I-0-II	50	0.001
	- "	1	

- Recommended use with LPX AU109 label.
 Sheet with 108 adhesive labels.
 Complete code with required label text.

General characteristics

The labels have indelible scratch-proof black lettering on metalised grey polycarbonate background (adhesive).

Special versions
Labels in different languages are available.
Consult Customer Service; see contact details on inside front cover.



Plastic disk for mushroom head pushbuttons



LPX AU113



LPX AU115



LPX AU110

Order code	Text	Qty per pkg.	Wt
		n°	[kg]
LPX AU112	EMERGENZA ARRESTO Ø90mm/3.5"	10	0.005
LPX AU114	EMERGENZA ARRESTO Ø60mm/2.4"	10	0.003
LPX AU113	EMERGENCY STOP Ø90mm/3.5"	10	0.005
LPX AU115	EMERGENCY STOP Ø60mm/2.4"	10	0.003
LPX AU118	ARRET D'URGENCE / NOT-AUS/ PARO EMERGENCIA Ø60mm/2.4"	10	0.003
LPX AU110	Adhesive label EMERGENCY STOP (34.5x65mm/1.36x2.56") for LPC B63/663/664/ 67/68/BL66buttons	12	0.001

General characteristics
The disks are made of non-adhesive plastic.
Plastic disks cannot be used with LPX AU158 and LPX AU159 protection.

Mounting adapter

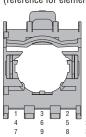


LPX AU120

Order code	Description	Qty per pkg	Wt
		n°	[kg]
LPX AU120	Mounting adapter	10	0.019

Rear view

(reference for element installation)



1	3	2	1° row
4	6	5	2° row
7	9	8	3° row

Contact elements



LPX C...



LPX C01SM LPX CO2SM



LPX E...



Order code Function Qty Wt per pkg n° [kg]

Screw termination. Without mounting adapter.

LPX C10€	.3 .4 NO ①	10	0.011
LPX C10A	.7 .8 EM❷	10	0.011
LPX C01 →	.1 ⊖ NC ⊗	10	0.011
LPX C01D⊕ →	.5 ⊖ LB 0 0	10	0.011

Screw termination. Without mounting adapter. Auto-monitor contact elements for non-illuminated latch mushroom-head pushbuttons.

LPX C01SM⊕	(-3 .1	1	0.022
LPX C02SM⊕→	→ → 2NC 03	1	0.033

Screw termination. With mounting adapter.

3			
LPX E100	\.4 NO ①	10	0.029
LPX E01⊖	L.1 /2 → NC❸	10	0.029

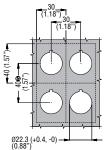
Faston termination.

Without mounting adapter

LPX CF100	\.4 NO ①	10	0.012		
LPX CF01 →	.1 → NC®	10	0.012		

- Use LPX C10A (EM) or LPX C01 (NC) type only with push-push actuators.
- Not suitable for push-push actuators.
- Normally open contact with early-make operation and suitable for push-push actuators.
- Direct (positive) opening action in accordance with IEC/EN 60947-5-1.
 Normally closed contact with late break operation.

Drillings - Minimum recommended distances



When using Faston, pitch is 85mm/3.35" minimum.

Operational characteristics

- Any mounting position allowed.
- All LPX C... types snap onto LPX AU120 mounting adapter:
- See the combinations given under "Contact elements" in the right-hand column for each type of pushbutton and selector switch.
- A maximum of 3 contacts or 2 contacts and 1 LED element (LPX L... mounted in the middle position) can be fixed internally on the cover surface of LPZ control stations.
- A maximum of 2 LPX C...SM contacts can be installed on LPX AU120 adapter exclusively on non-illuminated mushroom-head latch actuators:
 - . In pos. 1-3 (on the left side only of LPX AU120; refer to REAR VIEW drawing), one only LPX C01SM or LPX C02SM element can be fitted.
- One extra LPX...SM can be installed in pos. 4-6 (stacked behind the LPX...SM on the LPX AU120)
- · With LPX C01SM, a maximum of two contacts LPX C0... or LPX C1... can be fitted on the right side in LPX AU120 pos. 2 and 5, one behind the
- · On the internal surface of LPZ control station covers, one only LPX C01SM or LPX C02SM contact can be mounted on LPX AU120 pos. 1 (on the left). With LPX C01SM, one extra element LPX C0... or LPX C1... can be fitted on the right (LPX AU120 pos. 2).
- No LED element can be used with LPX C...SM types.
- Maximum tightening torque for screw terminals: 1Nm/0.74lbft
- Ambient conditions:
 - Operating temperature: -25...+70°C
- Storage temperature: -40...+85°C
- Degree of protection:
- IP20 for screw termination
- IP00 for Faston termination.

General characteristics of contact elements

Wiping effect, dual scraping-oscillating action IEC rated insulation voltage: 690V IEC rated thermal current Ith: 10A

Conductivity: 5V 1mA

UL/CSA and IEC/EN 60947-5-1 designation: A600 Q600.

IEC/EN operational characteristics in AC15 category:

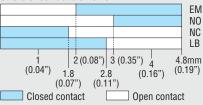
[V]	12	24	48	120	240	400	480	500	600
[A]	6	6	6	6	3	1.9	1.5	1.4	1.2
IEC/	IEC/EN operational characteristics in DC13 category:								
[V]	12	2	4	48	125	250	440	500	600
[A]	3	3	}	1.5	0.55	0.27	0.15	0.13	0.1

Short-circuit protection fuse: max calibre: 10A gG/SC. Contact resistance: ≤20mΩ

Clamp screw with washer.

Faston 1x6.35mm(0.25") or 2x2.8mm(0.11").

Stroke of contact elements



Maximum conductor cross section for screw terminals 1 or 2 2 5mm² or AWG14 cables

Mechanical and electrical endurance

Operating force: ≤0.5kg/1.1lb (auxiliary contacts). Electrical life: 1,000,000 cycles for LPXC10/01/E10/01, LPX C01SM/02SM, LPXCF10/01; 600,000 cycles for LPXC10A/01D.

Certifications and compliance

Certifications obtained: UL Listed for USA and Canada, (cULus - File E93601), as Auxiliary Devices; EAC, CCC,

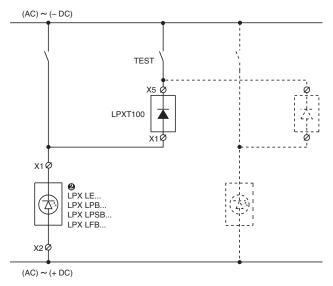
Test elements for steady-light LED elements



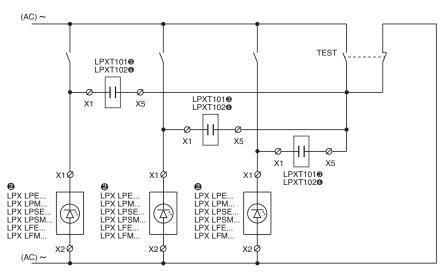
Order code	Description	Qty per pkg	Wt
		n°	[kg]
LPX T10000	Use with LED elements in AC/DC, types LPX LE (all), LPX LFB, LPX LPB and LPX LPSB	10	0.011
LPX T101@	Use with LED elements at 85-140VAC for types LPX LFE LPX LPE and LPX LPSE	10	0.011
LPX T102@	Use with LED elements at 185-265VAC for types LPX LFM, LPX LPM and LPX LPSM	10	0.011

- Whenever test circuits include illuminated actuators connected with paralleled load, use two LPX T100 for each LED element. Refer to the wiring diagram below or online in the Downloads section at www.LovatoElectric.com
- With DC supply only for LPX T100 type, the LED element works at full voltage and brightness while with AC supply for all LPX T... types, the LED element works at half voltage with reduced brightness level.

For LPX T100 test element



For LPX T101 and LPX T102 test elements



- Use with LPX LFE..., LPX LPE... or LPX LPSE... type.
- 4 Use with LPX LFM..., LPX LPM... or LPX LPSM... type.

Operational characteristics

- Supply voltage:
 LPX T100 test element:
- 12...30VAC/DC for LPX LEB/LFB/LPB/LPSB...
- 12...30VAC/DC for LPX LEB/LFB/I 85...140VAC/DC for LPX LEE... 185...265VAC/DC for LPX LEM... LPX T101 test element: 85-140VAC
- LPX T102 test element: 185-265VAC For use with LED elements LPX LPBB/LPBE/LPBM... types, consult Customer Service; see contact details on inside front cover
- Electrical life: 100,000 hours
- Any mounting position allowed Snap onto LPX AU120 mounting adapter beside the LED element or stacked behind contact elements; also internally on the LPZ control station cover
- Maximum tightening torque for screw terminals: 1Nm/0.74lbft
- Ambient conditions:
- Operating temperature: -25...+70°C
- Storage temperature: -40...+85°C
- Degree of protection: IP20.

Mounting adapter

Type: LPX AU120. See page 7-20.
The mounting adapter directly snaps onto the actuator fixed to the mounting surface.

Maximum conductor cross section

1 or 2 2.5mm² or AWG 12 cables.

Wiring Diargram



Certifications and compliance

Certifications obtained: UL Listed for USA and Canada, (cULus - File E93601), as Auxiliary Devices; EAC, CCC, RINA.

LED elements steady light



Total protection against overvoltages and stray currents in wiring, to reduce flickering phenomenon and withstand vibrations.

Order code	Rated supply voltage	LED colour	Qty per pkg.	Wt
	[V]		n°	[kg]

Steady light, screw termination. Supplied without mounting adapter.

oupplied without mot	mang adapton.			
LPX LP B3	1230V AC/DC	Green	10	0.016
LPX LP B4		Red	10	0.016
LPX LP B5		Yellow	10	0.016
LPX LP B6		Blue	10	0.016
LPX LP B8		White	10	0.016
LPX LP E3	85140V	Green	10	0.016
LPX LP E4	AC	Red	10	0.016
LPX LP E5		Yellow	10	0.016
LPX LP E6		Blue	10	0.016
LPX LP E8		White	10	0.016
LPX LP M3	185265V	Green	10	0.016
LPX LP M4	AC	Red	10	0.016
LPX LP M5		Yellow	10	0.016
LPX LP M6		Blue	10	0.016
LPX LP M8		White	10	0.016

Rated supply voltage	LED colour	Qty per pkg.	Wt
[V]		n°	[kg]
	voltage	voltage colour	voltage colour per pkg. [V] n°

Steady light screw termination Supplied without mounting adapter

Supplied without mounting adapter.					
LPX LE B3	1230V AC/DC	Green	10	0.016	
LPX LE B4		Red	10	0.016	
LPX LE B5		Yellow	10	0.016	
LPX LE B6		Blue	10	0.016	
LPX LE B8		White	10	0.016	
LPX LE E3	85140V AC/DC	Green	10	0.016	
LPX LE E4		Red	10	0.016	
LPX LE E5		Yellow	10	0.016	
LPX LE E6		Blue	10	0.016	
LPX LE E8		White	10	0.016	
LPX LE M3	185265V AC/DC	Green	10	0.016	
LPX LE M4		Red	10	0.016	
LPX LE M5		Yellow	10	0.016	
LPX LE M6		Blue	10	0.016	
LPX LE M8		White	10	0.016	



LPX LE...

Simple protection and to withstand

LED elements flashing light



Total protection against overvoltages and stray currents in wiring, to reduce flickering phenomenon and withstand vibrations.

Order code	Rated supply voltage	LED colour	Qty per pkg.	Wt
	[V]		n°	[kg]

Flashing light, screw termination. Supplied without mounting adapter.

- 11	0 1			
LPX LF B3	1830V	Green	10	0.016
LPX LF B4	AC/DC	Red	10	0.016
LPX LF B5		Yellow	10	0.016
LPX LF B6		Blue	10	0.016
LPX LF B8		White	10	0.016
LPX LF E3	85140V AC	Green	10	0.016
LPX LF E4		Red	10	0.016
LPX LF E5		Yellow	10	0.016
LPX LF E6		Blue	10	0.016
LPX LF E8		White	10	0.016
LPX LF M3	185265V	Green	10	0.016
LPX LF M4	AC	Red	10	0.016
LPX LF M5		Yellow	10	0.016
LPX LF M6		Blue	10	0.016
LPX LF M8		White	10	0.016

Operational characteristics

- Rated frequency: 50-60Hz
- Rated frequency: 50-60Hz
 Auxiliary supply voltage:

 LPX LP... with steady light: 12...30VAC/DC;
 85...140VAC; 185...265VAC

 LPX LE... with steady light: 12...30VAC/DC;
 85...140VAC/DC; 185...265VAC/DC

 LPX LF... flashing light: 18...30VAC/DC;
 85...140VAC, 185...265VAC

 Maximum consumption for:
- Maximum consumption for:
- LPX LP... steady light and LPX LF... flashing light: 17mA-0.50W (12...30VAC/DC); 20mA-0.40W (85...140VAC); 18mA-0.55W (185...265VAC)
- LPX LE... steady light: 11mA-0.33W (12...30VAC/DC); 5mA-0.72W (85...140VAC/DC); 3mA-0.67W (185...265VAC/DC)
- Total protection for LPX LP... and LPX LF... types:
 - · Against overvoltages
 - · Against stray currents in wiring
 - To reduce flickering phenomenon
- To withstand vibrations
- Minimum activation voltage:
- LPX LP... steady light: 4V-1mA (12...30VAC/DC); 30V-4mA (85...140VAC); 55V-4mA (185...265VAC)
- LPX LE... steady light: 4V-0.5mA (12...30VAC/DC); 15V-0.4mA (85...140VAC/DC); 35V-0.3mA (185...265VAC/DC)
- LPXLF... flashing light: 5V-1.5mA (18...30VAC/DC);
 13V-1.5mA (85...140VAC);
 25V-1.5mA (185...265VAC)
- Simple protection for LPX LÉ... types
- Against overvoltages
- To withstand vibrations
- Electrical life: 100,000 hours Snap onto LPX AU120 mounting adapter in the middle position for each illuminated actuator, also internally on the LPZ control station cover No other element can be stacked behind LED elements
- Any mounting position allowed
- Maximum tightening torque: 1Nm/0.74lbft Ambient conditions:
- Operating temperature: -25...+70°C (-25...+60°C for
- Storage temperature: -40...+85°C Degree of protection: IP20.

Mounting adapter

See page 7-20. Type: LPX AU120. The mounting adapter directly snaps onto the actuator fixed to the mounting surface.

Maximum conductor cross section

1 or 2 2.5mm2 or AWG12 cables


Wiring diagram



Certifications and compliance

Certifications obtained: UL Listed for USA and Canada, (cULus - File E93601), as Auxiliary Devices; EAC, CCC,

Contact elements with spring-clamp terminals



Order code	Function	Qty per pkg	Wt
		n°	[kg]

Spring-clamp termination. Without mounting adapter.

LPX CS100	\ .3 _4 NO ⊕	10	0.010
LPX CS01 →	1.1 	10	0.010

- Not suitable for push-push actuators.
- ② Direct (positive) opening action → in accordance with IEC/EN 60947-5-1

LED elements steady light with spring-clamp terminals



LPX LPS...

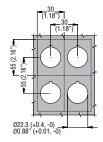
Total protection against overvoltages and stray currents in wiring, to reduce flickering phenomenon and withstand vibrations.

Order code	Rated supply voltage	LED colour	Qty per pkg	Wt
	[V]		n°	[kg]

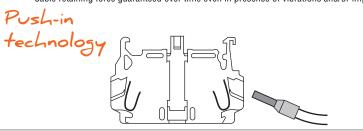
Steady light, with spring-clamp termination. Without mounting adapter.

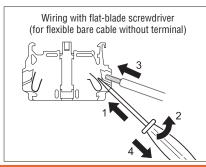
LPX LPS B3	1230VAC/DC	Green	10	0.015
LPX LPS B4		Red	10	0.015
LPX LPS B5		Yellow	10	0.015
LPX LPS B6		Blue	10	0.015
LPX LPS B8		White	10	0.015
LPX LPS E3	85140VAC	Green	10	0,015
LPX LPS E4		Red	10	0.015
LPX LPS E5		Yellow	10	0.015
LPX LPS E6		Blue	10	0.015
LPX LPS E8		White	10	0.015
LPX LPS M3	185265VAC	Green	10	0.015
LPX LPS M4		Red	10	0.015
LPX LPS M5		Yellow	10	0.015
LPX LPS M6		Blue	10	0.015
LPX LPS M8		White	10	0.015

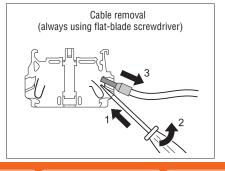
Drillings - Minimum recommended distances



Push-in wiring technology for rigid cables or with ferrules only - no screwdriver needed Cable retaining force guaranteed over time even in presence of vibrations and/or impacts







Operational characteristics

- Any mounting position allowed
- Elements snap onto LPX AU120 adapter, also internally on LPZ control station cover with maximum of 3 LPX CS... contact or 2 LPX CS... contact and 1 LPX LPS... LED elements (in middle position) per actuator
- No other element can be stacked behind LED elements
- See the combinations given under "Contact elements" in the right-hand column for each type of pushbutton and selector switch
- Suitable for applications with vibration and/or impact work conditions; cable retaining force guaranteed over time in these conditions
- For use with the test elements, see page 7-20
- Wiring also possible after installation with stacked contacts
- Ambient conditions:
 - Operating temperature: -25...+70°C
 - Storage temperature: -40...+85°C
- Degree of protection: IP20.

Mounting adapter

See page 7-20. Type: LPX AU120.

The mounting adapter directly snaps onto the actuator fixed to the mounting surface.

General characteristics

CONTACT ELEMENTS

Wiping action and dual scraping-oscillating effect IEC rated insulation voltage: 690V

IEC rated thermal current Ith: 10A

Conductivity: 1mA 5V

UL/CSA and IEC/EN 60947-5-1 designation: A600 Q600.

IEC/EN operational characteristics in AC15 category: 120 240 400 IEC/EN operational characteristics in DC13 category:

440 1.5 0.55 0.27 0.15 0.13

Short circuit protection fuse: max calibre: 10A gG/SC. Contact resistance: $\leq 20 \text{m}\Omega$.

Terminals: Spring clamps.

Stroke of contact elements NO NC 4.8mm (0.03") (0.07") (0.16") (0.19") (0.11") Closed contact Open contact

Mechanical and electrical endurance of contact elements Opening force: ≤0,5kg/1.1lb Electrical life: 1.000.000 cycles for LPX CS10 and LPX CS01.

LED ELEMENTS

- Rated frequency: 50-60Hz
- Supply voltage:
- 12...30VAC/DC; 85...140VAC; 185...265VAC
- Maximum consumption: 17mA-0.50W (12...30VAC/DC); 20mA-0.40W (85...140VAC); 18mA-0.55W (185...265VAC)
- Total protection:
- Against overvoltages
- · Against stray currents in wiring
- To reduce flickering phenomenon
- To withstand vibrations
- Minimum activation voltage:
- 4V-1mA (12...30VAC/DC); 30V-4mA (85...140VAC); 55V-4mA (185...265VAC)
- Electrical life: 100,000 hours.

Wiring diagram for LED elements



Maximum conductor cross section

1 or 2 2.5mm² or AWG14 cables. For 2.5mm² section, use rounded cable terminal with metal end at least 10mm

Certifications and compliance

Certifications obtained: UL Listed for USA and Canada, (cULus - File E93601), as Auxiliary Devices; EAC, CCC,

Contact elements. base mount on LPZ control **stations**



LPX CB...

Order code	Function	Qty per pkg	Wt
		n°	[kg]

Screw termination

Direct snap-on mounting on LPZ... control station base.

LPX CB100	.3 NO ①	10	0.012
LPX CB01 →	L.1 /⊕ NC❷	10	0.012

Not suitable for push-push actuators.

② Direct opening operation → in accordance with IEC/EN 60947-5-1.

LED elements, steady light base mount on LPZ control **stations**



LPX LPB...

Total protection against overvoltages and stray currents in wiring, to reduce flickering phenomenon and withstand vibrations.

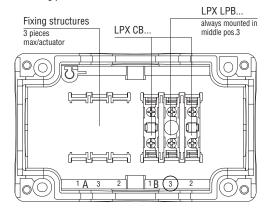
Order code	Rated supply voltage	LED color	Qty per pkg.	Wt
	[V]		n°	[kg]

Screw termination. Steady light.

Direct snap-on mounting on LPZ... control station base.

Broot onep on mounting on Er 2 control otation baco.					
1230V	Green	10	0.016		
AC/DC	Red	10	0.016		
	Yellow	10	0.016		
	Blue	10	0.016		
	White	10	0.016		
85140V	Green	10	0.016		
AC	Red	10	0.016		
	Yellow	10	0.016		
	Blue	10	0.016		
	White	10	0.016		
185265V	Green	10	0.016		
AC	Red	10	0.016		
	Yellow	10	0.016		
	Blue	10	0.016		
	White	10	0.016		
	1230V AC/DC 85140V AC	1230V	1230V		

Mounting position on the LPZ control station base



Operational characteristics

- Any mounting position allowed
- Snap-on mounting into fixing structures of LPZ control station base
- Maximum of 3 LPX CB... contact or 2 LPX CB... contact and 1 LPX LPB... LED elements (in middle pos. 3) for each actuator of LPZ control stations
- See the combinations given under "Contact elements" in the right-hand column for each type of pushbutton and selector switch
- For use with test elements, consult Customer Service; see contact details on inside front cover
- Maximum tightening torque for screw terminals: 1Nm
- Ambient conditions:
 - Operating temperature: -25...+70°C
- Storage temperature: -40...+85°C
- Degree of protection: IP20.

General characteristics

CONTACT ELEMENTS

Wiping action and dual scraping-oscillating effect IEC rated insulation voltage: 690V

IEC rated thermal current Ith: 10A

Conductivity: 5V 1mA


UL/CSA and IEC/EN 60947-5-1 designation: A600 Q600.

IEC/EN operational characteristics in AC15 category:

		p						9)	•
[V]	12	24	48	120	240	400	480	500	600
[A]	6	6	6	6	3	1.9	1.5	1.4	1.2
IEC/EN operational characteristics in DC13 category:									
[V]	12	2	4	48	125	250	440	500	600
[A]	3	3	}	1.5	0.55	0.27	0.15	0.13	0.1
Sho	rt cir	Short circuit protection fuse: may calibre: 10A aG/SC							

Contact resistance: ≤20mΩ Terminals: Clamp screw and washer.

Stroke of contact elements



Mechanical and electrical endurance of contact elements

Opening force: ≤0,5kg/1.1lb Electrical life: 1,000,000 cycles for LPX CB10 and LPX CB01.

LED ELEMENTS

- Rated frequency: 50...60Hz
- Supply voltage:
 - 12...30VAC/DC; 85...140VAC; 185...265VAC
- Maximum consumption:
- 17mA-0.50W (12...30VAC/DC); 20mA-0.40W (85...140VAC); 18mA-0.55W (185...265VAC)
- Total protection:
- · Against overvoltages
- Against stray currents in wiring
 To reduce flickering phenomenon
- To withstand vibrations
- Minimum activation voltage:
 steady light LPX LPB......: 4V-1mA (12...30VAC/DC); 30V-4mA (85...140VAC); 55V-4mA (185...265VAC)
- Electrical life: 100,000 hours.

Wiring diagram for LED elements



Maximum conductor cross section

1 or 2 2.5mm² or AWG14 cables.

Certifications and compliance

Certifications obtained: UL Listed for USA and Canada, (cULus - File E93601), as Auxiliary Devices; EAC, CCC,

Without actuators



LPZ P1 A5



Control station base

Order code

LPZ P1 A5

LPZ P1 A8

LPZ P2 A5

LPZ P2 A8

LPZ P3 A8

LPZ P4 A8

LPZ P5 A8

LPZ P6 A8

Fixing structures for contact and/or LED elements

Description

For 1 actuator

For 1 actuator

For 2 actuators

For 2 actuators

For 3 actuators

For 4 actuators

For 5 actuators

For 6 actuators

Cover colour

Yellow

Grey

Yellow

Grey

Grey

Grey

Grey

Grey

Wt

[kg]

0 107

0.107

0.152

0.152

0.187

0.200

0.240

0.290

Qtv

pkg

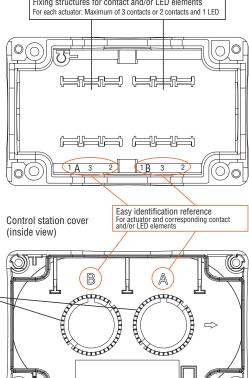
n°





LPZ P3 A8

Anti-loosening action Anti-rotation indents to extend fixing ring gripping over time



With one actuator



LPZ P1 B8 02



LPZ P1 B5 03

Order code	Control station description	Actuator description	Qty per pkg	Wt
			n°	[kg]
LPZ P1 B8 01	Grey, 1 way LPZ P1 A8	Mushroom-head button LPC B6744 with STOP legend	1	0.150
LPZ P1 B8 02	Grey, 1 way LPZ P1 A8	Mushroom-head button LPC B6344 with STOP legend	1	0.135
LPZ P1 B5 02	Yellow, 1 way LPZ P1 A5	Mushroom-head button LPC B6344	1	0.135
LPZ P1 B5 030	Yellow, 1 way LPZ P1 A5	Mushroom-head button LPC B6644	1	0.150

Version with red emergency stop, turn to release and yellow cover compliant with ISO 13850.

General characteristics

CONTROL STATIONS WITHOUT ACTUATOR

- 1 to 6 holes
- Compact dimensions
- Easy wiring for base-mount contact and LED elements; possible use of screw and spring-clamp terminal contact or LED elements on the inside surface of the cover using LPX AU120 mounting adapter
- Numerous cable entries

CONTROL STATIONS WITH ACTUATOR Standard supplied with actuator, label holder and STOP legend label excluding types with yellow cover, and one base-mount NC contact.

Operational characteristics

- Cable entry:
 - LPZ P1... knockouts:
 - M16/PG11 (1 at rear and 1 on left side)
 - M20/M25/PG13.5/PG16 (1 each on top and bottom)
 - · LPZ P2... knockouts:

 - M16/PG11 (2 at rear) M20/PG13.5 (1 on each side)
 - M20/M25/PG13.5/PG16 (1 each on top and bottom)
 - LPZ P3/P4/P5/P6 A8 knockouts:
 - M16/PG11 (2 at rea)
 - M20/PG13.5 (2 on each side)
 - M20/M25/PG13.5/PG16 (1 each on top and bottom)
- Any mounting position allowed
- Tightening torque of cover screws Tmax: 1.8Nm/16lbin
- Ambient conditions:
- Operating temperature: -25...+70°C
- Storage temperature: -40...+85°C
- Degree of protection:
 - Per IEC/EN: IP66, IP67 and IP69K
- Per UL: Type 1, 2, 3R, 4,4X, 12K.

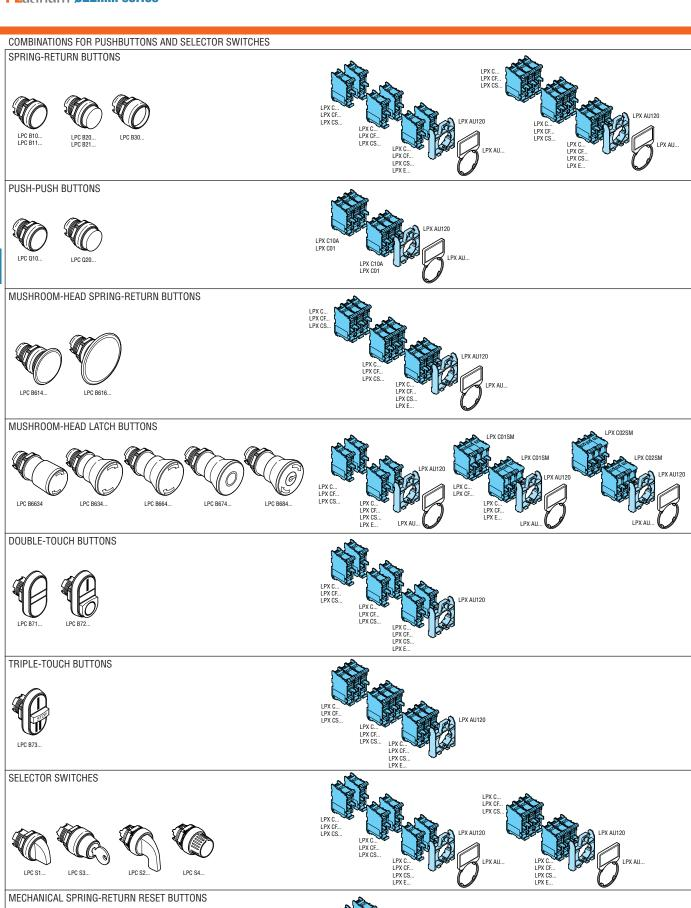
Materials

Polycarbonate.

Certifications and compliance

Certifications obtained: UL Listed for USA and Canada, (cULus - File E93601), as Auxiliary Devices; EAC, CCC,

Compliant with standards: IEC/EN 60947-1, IEC/EN 60947-5-1, UL508A for types without actuators / UL508 for types complete with actuator, CSA C22.2 n° 14.



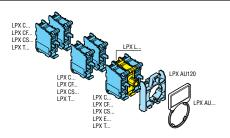
LPC R2..

COMBINATIONS FOR ILLUMINATED PUSHBUTTONS AND SELECTOR SWITCHES

SPRING-RETURN BUTTONS



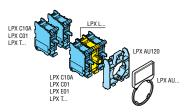




PUSH-PUSH BUTTONS

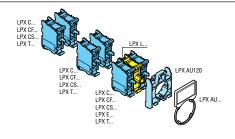






MUSHROOM-HEAD SPRING-RETURN BUTTON

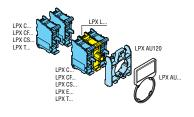




MUSHROOM-HEAD LATCH BUTTON



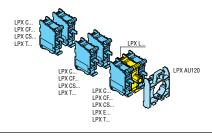
LPC BL664..



DOUBLE-TOUCH BUTTONS



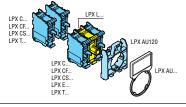




2 AND 3 POSITION SELECTOR SWITCHES

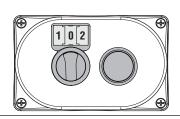


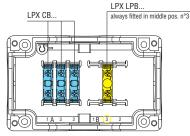




CONTROL STATIONS

Example of 2 way control station equipped with selector switch, label holder and label along with pilot light





Pushbutton actuators. spring return



8 LM2T B10...



8 LM2T B20...



Push-push button actuators



8 LM2T Q10...



8 LM2T 020...

Order code	Colour	Qty per pkg	Wt
		n°	[kg]
Flush (without m	ounting adapter). Spring	return.	
8 LM2T B102	Black	10	0.033
8 LM2T B103	Green	10	0.033
8 LM2T B104	Red	10	0.033
8 LM2T B105	Yellow	10	0.033
8 LM2T B106	Blue	10	0.033
8 LM2T B108	White	10	0.033
Extended (withou	t mounting adapter). Sp	ring return.	
8 LM2T B202	Black	10	0.035
8 LM2T B203	Green	10	0.035
8 LM2T B204	Red	10	0.035
8 LM2T B205	Yellow	10	0.035
8 LM2T B206	Blue	10	0.035
8 LM2T B208	White	10	0.035
Shrouded (withou	ut mounting adapter). Sp	oring return	
8 LM2T B302	Black	10	0.035
8 LM2T B303	Green	10	0.035
8 LM2T B304	Red	10	0.035
8 LM2T B305	Yellow	10	0.035
8 LM2T B306	Blue	10	0.035
8 LM2T B308	White	10	0.035

Order code	Colour	Qty per pkg	Wt		
		n°	[kg]		
Flush (without mo	Flush (without mounting adapter). Push on-push off.				
8 LM2T Q102 ⊙	Black	10	0.033		
8 LM2T Q1030	Green	10	0.033		
8 LM2T Q1040	Red	10	0.033		
8 LM2T Q105 ⊙	Yellow	10	0.033		
8 LM2T Q106 ⊙	Blue	10	0.033		
8 LM2T Q108 ⊕	White	10	0.033		
Extended (without mounting adapter). Push on-push off.					
8 LM2T Q202 ⊕	Black	10	0.035		
8 LM2T Q203 ⊙	Green	10	0.035		
8 LM2T Q204 ⊙	Red	10	0.035		

10

10

10

0.035

0.035

0.035

 Use contact elements EM (8 LM2T C10A) and NC (8LM2T C01) only. Contact elements NO (8LM2T C10) and LB (8LM2T C01D) cannot be fitted on these actuators. For the number of contact elements, refer to indications in the right-hand column.

Yellow

Blue

8 LM2T Q2050

8 LM2T Q2060

8 LM2T Q2080 White

Operational characteristics

- Any mounting position allowed
- Ambient conditions:
- Operating temperature: -25...+60°C
- Storage temperature: -40...+70°C
- Degree of protection:
 - Per IEC/EN: IP65
 - Per UL/CSA: Type 1, 2, 3R, 4, 4X, 12, 12K.

An aluminium and zinc alloy (zama) is used for the metal part whereas plastic parts are made of polyamide and polycarbonate.

Mechanical endurance

Operating force: 0.8kg/1.7lb (actuator).

Mechanical life:

- Spring-return actuators: 1,000,000 cycles
- Push-push actuators: 500,000 cycles.

Mounting adapter

See page 7-41. Type: LM2T AU120.

The adapter is fixed to the mounting surface by means of incorporated screws (Tmax = 0.8Nm/0.59lbft). Actuators latch onto the mounting adapter by simple rotation through a Ø22mm/Ø0.87" drilling also on the cover of LPZ control stations.

Contact elements for spring-return actuators

See page 7-41.

LM2T C10 (1NO) Type: LM2T CF10 (1NO Faston) LM2T C10A (1EM) LM2T C01 (1NC) LM2T CF01 (1NC Faston) LM2T C01D (1LB)

Contact elements snap onto the mounting adapter.
Up to 6 contacts can be fitted: 2 each on the left, middle and right, one behind the other. Up to 3 contacts per actuator can be internally fitted on

the cover surface of LPZ control stations.

To use contact elements in the middle position, install the action plug LM2T A140 on the actuator; see page 7-38.

Contact elements for push-push button actuators

See page 7-41.

LM2T C10A (1EM) LM2T C01 (1NC)

Contact elements snap onto the mounting adapter. Up to 2 contacts can be fitted: 1 each on the right and left. Up to 2 contacts per actuator can be internally fitted on the cover surface of LPZ control stations (only one on the right and/or on the left).

Certifications and compliance

Certifications obtained: UL Listed for USA and Canada, (cULus - File E93601), as Auxiliary Devices; EAC, RINA,



Mechanical reset button. complete unit, spring return



Flush (5.2mm/0.2" stroke). Adjustable length 0-140mm/5.5". Spring return (complete with shaft and mounting adapter)

opining rotarin (complete with offait and mounting adapter)				
8 LM2T R1002	Black	10	0.065	
8 LM2T R1003	Green	10	0.065	
8 LM2T R1004	Red	10	0.065	
8 LM2T R1006	Blue	10	0.065	
8 LM2T R11960	Blue (RESET)	10	0.065	

Extended (5.2mm/0.2" stroke). Adjustable length 0-140mm/5.5"

Spring return (complete with shaft and mounting adapter)@ 8 LM2T R2004 Red 0.067

With "RESET" caption on actuator.No contact elements can be fitted.



١
1
0

8 LM2T R1196

8 LM2T B11...



Order code	Symbol	Colour	Qty per pkg	Wt
			n°	[kg]
Flush (without m	ounting adapt	er). Spring	return.	
8 LM2T B1102	0	Black	10	0.033
8 LM2T B1104		Red	10	0.033
8 LM2T B1113	I	Green	10	0.033
8 LM2T B1118		White	10	0.033
8 LM2T B1123	II	Green	10	0.033
8 LM2T B1128		White	10	0.033
8 LM2T B1132	ST0P	Black	10	0.033
8 LM2T B1134		Red	10	0.033
8 LM2T B1142	← 0	Black	10	0.033
8 LM2T B1148	U	White	10	0.033
8 LM2T B1152	1	Black	10	0.033
8 LM2T B1158	9	White	10	0.033
8 LM2T B1163	START	Green	10	0.033
8 LM2T B1168		White	10	0.033
8 LM2T B1176	R	Blue	10	0.033
8 LM2T B1178		White	10	0.033
8 LM2T B1196	RESET	Blue	10	0.033
8 LM2T B1502	←	Black	10	0.033
8 LM2T B1512	→ ←	Black	10	0.033
Extended (withou	it mounting a	dapter). Sp	ring return.	
8 LM2T B2102	0	Black	10	0.035
8 LM2T B2104		Red	10	0.035
8 LM2T B2132	STOP	Black	10	0.035
8 LM2T B2134		Red	10	0.035

Arrow symbol can be used to indicate right or left. 2 Arrow symbol can be used to indicate up or down.

Operational characteristics

- Any mounting position allowedAmbient conditions:
- Operating temperature: -25...+60°C
- Storage temperature: -40...+70°C
- Degree of protection: • Per IEC/EN: IP65
 - Per UL/CSA: Type 1, 2, 3R, 4, 4X, 12, 12K.

An aluminium and zinc alloy (zama) is used for the metal part whereas plastic parts are made of polyamide and polycarbonate.

Mechanical endurance

Operating force: 0.8kg/1.7lb (actuator) Mechanical life: 1,000,000 cycles.

Mounting adapter

See page 7-41. Type: LM2T AU120.

The adapter is fixed to the mounting surface by means of incorporated screws (Tmax = 0.8Nm/0.59lbft). Actuators latch onto the mounting adapter by simple rotation through a Ø22mm/Ø0.87" drilling also on the cover of LPZ control stations.

Contact elements for spring-return actuators with symbols

See page 7-41.

LM2T C10 (1NO) LM2T CF10 (1NO Faston) LM2T C10A (1EM) Type: LM2T C010A (1E.M, LM2T C01 (1NC) LM2T CF01 (1NC Faston) LM2T C01D (1LB)

Contact elements snap onto the mounting adapter.
Up to 6 contacts can be fitted: 2 each on the left, middle and right, one behind the other.

Up to 3 contacts per actuator can be internally fitted on the cover surface of LPZ control stations.

To use contact elements in the middle position, install the action plug LM2T A140 on the actuator; see page 7-38.

Certifications and compliance

Certifications obtained: UL Listed for USA and Canada, (cULus - File E93601), as Auxiliary Devices; EAC, RINA, LROS, CCC.

Mushroom head pushbutton actuators



8 LM2T B614...



8 LM2T B616...



8 LM2T B624...



8 LM2T B634...



8 LM2T B6644



8 LM2T B654...

Order code	Colour	Qty per pkg	Wt
		n°	[kg]

SPRING RETURN.

Ø40mm/1.6" (without mounting adapter)

8 LM2T B6142	Black	10	0.037
8 LM2T B6143	Green	10	0.037
8 LM2T B6144	Red	10	0.037
8 LM2T B6145	Yellow	10	0.037
8 LM2T B6146	Blue	10	0.037
Ø60mm/2.4" (withou	t mounting ada	apter).	
8 LM2T B6162	Black	10	0.043
8 LM2T B6163	Green	10	0.043
8 LM2T B6164	Red	10	0.043
8 LM2T B6165	Yellow	10	0.043

LATCH, PULL TO RELEASE

Ø40mm/1.6" (without mounting adapter).

Blue

For normal stopping.

8 LM2T B6166

8 LM2T B6242	Black	10	0.105
8 LM2T B6244	Red	10	0.105

10

0.043

LATCH, TURN TO RELEASE.

Ø40mm/1.6" (without mounting adapter).

For normal stopping.

8 LM2T B6342	Black	10	0.054		
8 LM2T B6344	Red	10	0.054		
Ø40mm/1.6" (without mounting adapter). For emergency stopping, ISO 13850 compliant.					
8 LM2T B6644	Red	10	0.087		

LATCH. TURN KEY TO RELEASE.

Ø40mm/1.6" (without mounting adapter).

For normal stopping.

8 LM2T B6542	Black	10	0.091
8 LM2T B6542GO		1	0.091
8 LM2T B6544	Red	10	0.091
8 LM2T B6544GO		1	0.091

Versions with different key codes. Versions with underlink by Codes. Complete with the numeric code of the key. The following versions are available: 501, 502, 503, 504, 505, 506, 507, 508, 509, 510. Example of complete code: 8 LM2T B6542G505.

Operational characteristics

- Any mounting position allowed
- Ambient conditions:
- Operating temperature: -25...+60°C
- Storage temperature: -40...+70°C
- Degree of protection:
 - Per IEC/EN: IP66 for mushroom buttons (IP65 for
 - LM2T B654...)
 Per UL: Type 1, 2, 3R, 4, 4X, 12, 12K except for 8 LM2T B616 which is Type 1, 2, 3R, 12, 12K.

An aluminium and zinc alloy (zama) is used for the metal part whereas plastic parts are made of polyamide and polycarbonate.

Mechanical endurance

Operating force: 0.8kg/1.7lb (actuator). Mechanical life:

- Mushroom head spring return buttons: 1,000,000
- Mushroom head latch buttons: 300,000 cycles.

Mounting adapter

See page 7-41 Type: LM2T AU120.

The adapter is fixed to the mounting surface by means of

incorporated screws (Tmax = 0.8Nm).

Actuators latch onto the mounting adapter by simple rotation through a Ø22mm/Ø0.87" drilling also on the cover of LPZ control stations.

Contact elements

SPRING RETURN MUSHROOM - HEAD BUTTONS See page 7-41.

Type:

LM2T C10 (1NO) LM2T CF10 (1NO Faston) LM2T C10A (1EM) LM2T C01 (1NC) LM2T CF01 (1NC Faston) LM2T C01D (1LB)

Contact elements snap onto the mounting adapter.

Up to 6 contacts can be fitted: 2 each on the left, middle and right, one behind the other.

Up to 3 contacts per actuator can be internally fitted the cover surface of LPZ control stations.

To use contact elements in the middle position, install on the action plug LM2T A140 on the actuator; see page 7-38.

LATCH MUSHROOM - HEAD BUTTONS

Up to 6 contacts can be fitted: 2 each on the left, middle and right, one behind the other. (for LM2T B624... and LM2T B6644 max 4 contacts).

Up to 3 contacts per actuator can be internally fitted the cover surface of LPZ control stations.

Certifications and compliance

Certifications obtained: UL Listed for USA and Canada, (cULus - File E93601), as Auxiliary Devices; EAC, RINA,

Double-touch actuators. spring return



I M	2T B7	71	
LIVI	21 8	/1.	
		1	ì
		ı	ı
			_

Order code Colour Symbols | Qtv Wt per pkg n° [kg]

Two flush push-buttons (without mounting adapter). Both spring return.

8 LM2T B7112	Black/Red	none	5	0.044
8 LM2T B7113	Green/Red	none	5	0.044
8 LM2T B7114	White/Black	none	5	0:044
8 LM2T B7122	Black/Red	1-0	5	0.044
8 LM2T B7123	Green/Red	I-0	5	0.044
8 LM2T B7124	White/Black	I-0	5	0.044
8 LM2T B7133	Green/Red	Start/Stop	5	0.044

One extended and one flush push-button (without mounting adapter). Both spring return.

mounting adaptor). Both opining rotarn.				
8 LM2T B7212	Black/Red	none	5	0.044
8 LM2T B7213	Green/Red	none	5	0.044
8 LM2T B7214	White/Black	none	5	0.044
8 LM2T B7222	Black/Red	I-0	5	0.044
8 LM2T B7223	Green/Red	I-0	5	0.044
8 LM2T B7224	White/Black	I-0	5	0.044
8 LM2T B7233	Green/Red	Start/Stop	5	0.044
	8 LM2T B7212 8 LM2T B7213 8 LM2T B7214 8 LM2T B7222 8 LM2T B7223 8 LM2T B7224	8 LM2T B7212 Black/Red 8 LM2T B7213 Green/Red 8 LM2T B7214 White/Black 8 LM2T B7222 Black/Red 8 LM2T B7223 Green/Red 8 LM2T B7224 White/Black 8 LM2T B7233 Green/Red	8 LM2T B7212 Black/Red none 8 LM2T B7213 Green/Red none 8 LM2T B7214 White/Black none 8 LM2T B7222 Black/Red I-O 8 LM2T B7223 Green/Red I-O 8 LM2T B7224 White/Black I-O	8 LM2T B7212 Black/Red none 5 8 LM2T B7213 Green/Red none 5 8 LM2T B7214 White/Black none 5 8 LM2T B7222 Black/Red I-O 5 8 LM2T B7223 Green/Red I-O 5 8 LM2T B7224 White/Black I-O 5

Triple-touch actuators, spring return



8 LM2T B73...

Order code	Symbols	Qty per pkg.	Wt
		n°	[ka]

Triple-touch actuator (without mounting adapter).

Spring return.			
8 LM2T B7345	1	5	0.044
	STOP		
	П		
8 LM2T B7355	↑	5	0.044
	STOP		
	↓		
8 LM2T B7365	-	5	0.044
	STOP		
	←		
8 LM2T B7375	7	5	0.044
	STOP		
	5101		

Operational characteristics

- Any mounting position allowed
- Ambient conditions:
- Operating temperature: -25...+60°C
- Storage temperature: -40...+70°C
- Degree of protection:
 Per IEC/EN: IP40.
- Per UL/CSA: Type 1.

Materials

An aluminium and zinc alloy (zama) is used for the metal part whereas plastic parts are made of polyamide and polycarbonate.

Mechanical endurance

Operating force: 0.8kg/1.7lb (actuator) Mechanical life: 1,000,000 cycles.

Mounting adapter

See page 7-41. Type: LM2T AU120.

The adapter is fixed to the mounting surface by means of incorporated screws (Tmax = 0.8Nm/0.59lbft). Actuators latch onto the mounting adapter by simple rotation through a Ø22mm/Ø0.87" drilling also on the cover of LPZ control stations.

Contact elements

See page 7-41.

Type: LM2T C10 (1NO)

LM2T CF10 (1NO Faston) LM2T C10A (EM) LM2T C01 (1NC) LM2T CF01 (1NC Faston) LM2T C01D (LB)

Contact elements snap onto the mounting adapter.

FOR DOUBLE-TOUCH BUTTONS

Up to 4 contacts can be fitted: 2 each on the left and right, one behind the other.

Up to 2 contacts per actuator can be internally fitted on the cover surface of LPZ control stations, 1 on the left and right.

FOR TRIPLE-TOUCH BUTTONS

Up to 6 contacts can be fitted: 2 each on the left, middle and right, one behind the other.

Up to 3 contacts per actuator can be internally fitted on the cover surface of LPZ control stations.

Certifications and compliance

Certifications obtained: UL Listed for USA and Canada, (cULus - File E93601), as Auxiliary Devices; EAC, RINA, LROS, CCC.

Lovato

Selector switch actuators short lever



8 LM2T S1...

Order code	Type of position	Qty per pkg	Wt
		n°	[kg]
2 position (without m	ounting adap	ter).	
8 LM2T \$120	V	10	0.049
8 LM2T \$121	♡`	10	0.049
3 position (without m	nounting adap	ter).	
8 LM2T \$130	\vee	10	0.049
8 LM2T \$131	47	10	0.049
8 LM2T \$132	<√	10	0.049
8 LM2T S133	V>	10	0.049

Selector switch actuators long lever



8 LM2T S2...

Order code	Type of position	Qty per pkg	Wt
		n°	[kg]
2 position (without m	nounting adap	ter).	
8 LM2T S220	\ <u>\</u>	10	0.050
8 LM2T S221	∇	10	0.050
3 position (without m	ounting adap	ter).	
8 LM2T S230	\vee	10	0.050
8 LM2T S231	4	10	0.050
8 LM2T S232	<₩	10	0.050
8 LM2T S233	V	10	0.050

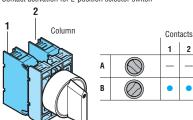
Selector switch actuators key



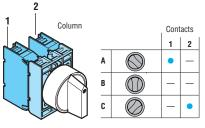
8 LM2T S3...

Order code	Type of position	Qty per pkg	Wt			
		n°	[kg]			
2 position (without mounting adapter).						
8 LM2T S320	• ,	10	0.079			
8 LM2T S320G ⊙		1	0.079			
8 LM2T S321	• •	10	0.079			
8 LM2T S321G ⊙		1	0.079			
8 LM2T S340	• ~	10	0.079			
8 LM2T S340G ⊙	\ \ \ \ \ \ \ \ \ \ \ \ \ \ \ \ \ \ \	1	0.079			
3 position (without n	nounting ada	pter).				
8 LM2T S330	•	10	0.080			
8 LM2T S330G ⊙		1	0.080			
8 LM2T S331	• • •	10	0.080			
8 LM2T S331G0		1	0.080			
8 LM2T S332❷	• 17	10	0.080			
8 LM2T S332G ⊙ ❷		1	0.080			
8 LM2T S333❷	\ •	10	0.080			
8 LM2T S333G ⊙ ❷		1	0.080			
8 LM2T S350	(1)	10	0.080			
8 LM2T S350G ⊙	\ \\\/	1	0.080			
8 LM2T S360	•	10	0.080			
8 LM2T S360G ⊙		1	0.080			
8 LM2T S370❷	(1)	10	0.080			
8 LM2T \$370G ⊙ ❷] \\/	1	0.080			
8 LM2T S380❷	C. •	10	0.080			
8 LM2T S380G@@] `\/	1	0.080			
8 LM2T S390❷	•	10	0.080			
8 LM2T S390G ⊙ ❷		1	0.080			

Contact activation for 2-position selector switch



Contact activation of 3-position selector switch



Operational characteristics

- Any mounting position allowed
- Ambient conditions:
- Operating temperature: -25...+60°C
- Storage temperature: -40...+70°C
- Degree of protection:
 - Per IEC/EN: IP65
 - Per UL/CSA: Type 1, 2, 3R, 4, 4X, 12, 12K.

Materials

An aluminium and zinc alloy (zama) is used for the metal part whereas plastic parts are made of polyamide and polycarbonate.

Mechanical endurance

Mechanical life: 300,000 cycles.

Mounting adapter

See page 7-41. Type: LM2T AU120.

The adapter is fixed to the mounting surface by means of incorporated screws (Tmax = 0.8Nm/0.59").

Actuators latch onto the mounting adapter by simple rotation through a Ø22mm/Ø0.87" drilling also on the cover of LPZ control stations.

Contact elements

See page 7-41.

Type: LM2T C10 (1NO)
LM2T CF10 (1NO Faston)
LM2T C10A (1EM)
LM2T C01 (1NC)
LM2T CF01 (1NC Faston)
LM2T C01D (1LB)

Contact elements snap onto the mounting adapter. Up to 4 contacts can be fitted: 2 each on the left and right, one behind the other.

Up to 2 contacts per actuator can be internally fitted on the cover surface of LPZ control stations, 1 on the left and right.

For combination with more than 4 contacts, consult Customer Service for advice; see contact details on inside front cover.

Type of positions

Maintained position.

Spring return position.

Key extraction position.

Rotation angles

2 position





Special versions

Versions with coloured keys are available upon request. Consult our Customer Service; see contact details on inside front cover.

Certifications and compliance

Certifications obtained: UL Listed for USA and Canada, (cULus - File E93601), as Auxiliary Devices; EAC, RINA, LROS, CCC.

Compliant with standards: IEC/EN 60947-1, IEC/EN 60947-5-1, UL508, CSA C22.2 n° 14.

• Versions with different key codes. Complete with the numeric code of the key. The following versions are available: 501; 502; 503; 504; 505; 506; 507; 508; 509; 510. Example of complete code: 81 M2T \$3206505

Available only on specific request

Illuminated button actuators, spring return



8 I M2T RI 10



8 LM2T BL20...

Order code	Colour	Qty per pkg	Wt
		n°	[kg]

Flush with side visibility (without mounting adapter). Spring return.

-			
8 LM2T BL103	Green	10	0.033
8 LM2T BL104	Red	10	0.033
8 LM2T BL105	Yellow	10	0.033
8 LM2T BL106	Blue	10	0.033
8 LM2T BL107	Transparent	10	0.033
Extended (without mounting adapter). Spring return.			
O I MOT DI 202	Croop	10	0.025

,	0 1 /		
8 LM2T BL203	Green	10	0.035
8 LM2T BL204	Red	10	0.035
8 LM2T BL205	Yellow	10	0.035
8 LM2T BL206	Blue	10	0.035
8 LM2T BL207	Transparent	10	0.035

Illuminated button actuators push-push



8 LM2T OL10...



8 LM2T 0L20...

Order code	Colour	Qty per pkg	Wt
		n°	[kg]

Flush with side visibility (without mounting adapter). Push on-push off.

8 LM2T QL1030	Green	10	0.033
8 LM2T QL1040	Red	10	0.033
8 LM2T QL1050	Yellow	10	0.033
8 LM2T QL1060	Blue	10	0.033
8 LM2T QL1070	Transparent	10	0.033

Extended (without mounting adapter). Push on-push off.

8 LM2T QL2030	Green	10	0.035
8 LM2T QL2040	Red	10	0.035
8 LM2T QL2050	Yellow	10	0.035
8 LM2T QL2060	Blue	10	0.035
8 LM2T QL2070	Transparent	10	0.035

• Use contact elements EM (8LM2T C10A early make) and NC (8LM2T CO1) only.

Contact elements NO (8LM2T C10) and LB (8LM2T C01D late break) cannot be used with these actuators. For the number of contact elements, refer to the right-hand column.

Operational characteristics

- Any mounting position allowed
- Ambient conditions:
- Operating temperature: -25...+60°C
- Storage temperature: -40...+70°C
- Degree of protection: • Per IEC/EN: IP65
 - Per UL: Type 1, 2, 3R, 4, 4X, 12, 12K.

An aluminium and zinc alloy (zama) is used for the metal part whereas plastic parts are made of polyamide and polycarbonate.

Mechanical endurance

Operating force: 0.8kg/1.7lb (actuator). Mechanical life:

- Spring return buttons: 1,000,000 cycles
- Push-push buttons: 500,000 cycles.

Mounting adapter

See page 7-41. Type: LM2T AU120.

The adapter is fixed to the mounting surface by means of incorporated screws (Tmax = 0.8Nm/0.59lbft). Actuators latch onto the mounting adapter by simple rotation through a Ø22mm/Ø0.87" drilling also on the cover of LPZ control stations.

Contact elements for illuminated spring-return buttons

See page 7-41. Type:

LM2T C10 (1NO) LM2T CF10 (1NO Faston) LM2T C10A (EM) LM2T C01 (1NC) LM2T CF01 (1NC Faston) LM2T C01D (LB)

Contact elements snap onto the mounting adapter. Up to 4 contacts can be fitted, 2 each on the left and right one behind the other, when one of the lamp-holders type LM2T DL400, LM2T EL400, LM2T ZL230, LM2T L... or LM2T M... is used (see page 7-42 or 43). On the cover of LPZ control stations, up to 2 contacts per actuator can be internally fitted, 1 each on the right and/or left, when one of the lamp-holders type LM2T DL400, LM2T EL400, LM2T ZL230, LM2T L... or LM2T M... is used in the middle position. Instead when using lamp-holder LM2T YL... or LM2T GL..., up to 2 contacts only can be fitted one behind the other (see page 7-42).

Contact elements for illuminated push-push buttons

See page 7-41.

LM2T C10A (EM) LM2T C01 (1NC)

Contact elements snap onto the mounting adapter. Up to 2 contact elements can be fitted with one of the lamp-holders type LM2T DL400, LM2T EL400, LM2T ZL230, LM2T L... or LM2T M... (see page 7-40 or 41).
On the cover of LPZ control stations, up to 2 contacts per actuator can be internally fitted, 1 each on the right and/or left, when one of the lamp-holders type LM2T DL400, LM2T EL400, LM2T ZL230, LM2T L... or LM2T M... is used in the middle position. Only 1 contact can be fitted with lamp-golders LM2T YL..., LM2T GL... (see page 7-42).

Lamn-holder elements

See page 7-42 and 43.

Lamns

Maximum recommended power: 1.2W. See page 7-38.

Certifications and compliance

Certifications obtained: UL Listed for USA and Canada, (cULus - File E93601), as Auxiliary Devices; EAC, RINA, LROS. CCC.

Illuminated mushroom head button actuators



8 LM2T BL614...



Double touch actuators,

spring return, white

8 LM2T BL624...

Order code Colour Quantity Wt per pkg. n° [kg]

SPRING RETURN.

Ø40mm/1.6" (without mounting adapter)...

8 LM2T BL6143	Green	10	0.043
8 LM2T BL6144	Red	10	0.043
8 LM2T BL6145	Yellow	10	0.043
8 LM2T BL6146	Blue	10	0.043
8 LM2T BL6148	White	10	0.043

LATCH PULL TO BELEASE

Ø40mm/1.6" (without mounting adapter).				
8 LM2T BL6243	Green	10	0.105	
8 LM2T BL6244	Red	10	0.105	
8 LM2T BL6245	Yellow	10	0.105	
8 LM2T BL6246	Blue	10	0.105	
8 LM2T BL6248	White	10	0.105	

Order code	Colour	Quantity per pkg.	Wt
		n°	[kg]

Two flush pushbuttons (without mounting adapter). Both spring return.

8 LM2T BL7112	Black/Red	none	5	0.044
8 LM2T BL7113	Green/Red	none	5	0.044
8 LM2T BL7114	White/Black	none	5	0.044
8 LM2T BL7122	Black/Red	I-0	5	0.044
8 LM2T BL7123	Green/Red	I-0	5	0.044
8 LM2T BL7124	White/Black	I-0	5	0.044
8 LM2T BL7133	Green/Red	Start/Stop	5	0.044

One extended and one flush pushbuttons (without mounting adapter) Both spring return

mounting adaptor). Both Spring rotarn.				
8 LM2T BL7212	Black/Red	_	5	0.044
8 LM2T BL7213	Green/Red		5	0.044
8 LM2T BL7214	White/Black		5	0.044
8 LM2T BL7222	Black/Red	I-0	5	0.044
8 LM2T BL7223	Green/Red	I-0	5	0.044
8 LM2T BL7224	White/Black	I-0	5	0.044
8 LM2T BL7233	Green/Red	Start/Stop	5	0.044

Operational characteristics

- Any mounting position allowed
- Ambient conditions:
- Operating temperature: -25...+60°C
- Storage temperature: -40...+70°C

 Degree of protection:
- - Per IEC/EN: IP65 for mushroom-head actuators; IP40 for double-touch actuators.
 - Per UL: Type 1, 2, 3R, 4, 4X, 12, 12K except for 8 LM2T BL71... and 8 LM2T BL72... which are Type 1.

An aluminium and zinc alloy (zama) is used for the metal part whereas plastic parts are made of polyamide and polycarbonate.

Mechanical endurance

Operating force: 0.8kg/1.7lb (actuator). Mechanical life: 1,000,000 cycles.

Mounting adapter

See page 7-41. Type: LM2T AU120.

The adapter is fixed to the mounting surface by means of incorporated screws (Tmax = 0.8Nm/0.59lbft). Actuators latch onto the mounting adapter by simple rotation through a Ø22mm/Ø0.87" drilling also on the cover of LPZ control stations.

Contact elements

See page 7-41.

Type: LM2T C10 (1NO) LM2T CF10 (1NO Faston) LM2T C10A (1EM) LM2T C01 (1NC) LM2T CF01 (1NC Faston) LM2T C01D (1LB)

Contact elements snap onto the mounting adapter.

MUSHROOM-HEAD BUTTONS

Can be mounted on the mounting adapter:

- Up to 4 contacts, 2 each on the left and right, one behind the other, when one of the lamp-holders: LM2T DL400, LM2T EL400, LM2T ZL230, LM2T L... is used or 2 contacts LM2T M... (see page 7-40 or 41). On the cover of LPZ control station, up to 2 contacts per actuator can be internally fitted, 1 each on the
- right and/or left, when one of the lamp-holders type LM2T DL400, LM2T EL400, LM2T ZL230, LM2T L... or LM2T M... is used in the middle position.
- Up to 2 contacts, one over the other, when one of the lamp-holders type: LM2T YL... or LM2T GL... is used (see page 7-40).

DOUBLE-TOUCH BUTTONS

Up to 4 contacts can be fitted: 2 each on the left and right. Up to 2 contacts per actuator can be internally fitted on the cover of LPZ control stations, 1 each on the right and/or left when one of the lamp-holders type LM2T DL400 LM2T EL400, LM2T ZL230, LM2T L... or LM2T M... is used in the middle position.

Lamp-holder elements

See page 7-42 and 43.

Maximum recommended power: 1.2W. See page 7-38.

Certifications and compliance

Certifications obtained: UL Listed for USA and Canada, (cULus - File E93601), as Auxiliary Devices; EAC, RINA,

Compliant with standards: IEC/EN 60947-1, IEC/EN 60947-5-1, UL508, CSA C22.2 n° 14.



indicator

8 LM2T BL71...



8 LM2T BL72..

Illuminated selector switch actuators



8 LM2T St 1...

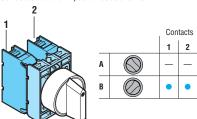
Order code	Colour	Type of positions	Qty per pkg	Wt	
			n°	[kg]	
2 position (without mounting adapter).					
				0.005	

2 position (without mounting adapter).				
8 LM2T SL1203	Green		10	0.025
8 LM2T SL1204	Red		10	0.025
8 LM2T SL1205	Yellow		10	0.025
8 LM2T SL1206	Blue		10	0.025
8 LM2T SL1208	White		10	0.025
8 LM2T SL1213	Green		10	0.025
8 LM2T SL1214	Red		10	0.025
8 LM2T SL1215	Yellow		10	0.025
8 LM2T SL1216	Blue		10	0.025
8 LM2T SL1218	White		10	0.025

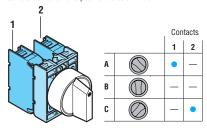
3 position	(without	mounting	adapter)	١.

3 position (without mounting adapter).				
8 LM2T SL1303	Green	\forall	10	0.025
8 LM2T SL1304	Red		10	0.025
8 LM2T SL1305	Yellow		10	0.025
8 LM2T SL1306	Blue		10	0.025
8 LM2T SL1308	White		10	0.025
8 LM2T SL1313	Green	.c15.	10	0.025
8 LM2T SL1314	Red		10	0.025
8 LM2T SL1315	Yellow		10	0.025
8 LM2T SL1316	Blue		10	0.025
8 LM2T SL1318	White		10	0.025
8 LM2T SL1323	Green		10	0.025
8 LM2T SL1324	Red		10	0.025
8 LM2T SL1325	Yellow		10	0.025
8 LM2T SL1326	Blue		10	0.025
8 LM2T SL1328	White		10	0.025
8 LM2T SL1333	Green	. 15.	10	0.025
8 LM2T SL1334	Red		10	0.025
8 LM2T SL1335	Yellow		10	0.025
8 LM2T SL1336	Blue		10	0.025
8 LM2T SL1338	White		10	0.025

Contact activation of 2-position selector switch



Contact activation of 3-position selector switch



Operational characteristics

- Any mounting position allowed
- Ambient conditions:
- Operating temperature: -25...+60°C
- Storage temperature: -40...+70°C
- Degree of protection:
 - Per IEC/EN: IP65 IP40 for actuators.
 - Per UL: Type 1, 2, 3R, 4, 4X, 12, 12K.

An aluminium and zinc alloy (zama) is used for the metal part whereas plastic parts are made of polyamide and polycarbonate.

Mechanical endurance

Operating force: 0.8kg/1.7lb (actuator). Mechanical life: 300,000 cycles.

Mounting adapter

See page 7-41. Type: LM2T AU120.

The adapter is fixed to the mounting surface by means of incorporated screws (Tmax = 0.8Nm/0.59lbft).

Actuators latch onto the mounting adapter by simple rotation through a Ø22mm/Ø0.87" drilling also on the cover of LPZ control stations.

Contact elements

See page 7-41.

LM2T C10 (1NO) Type: LM2T CF10 (1NO Faston) LM2T C10A (1EM) LM2T C01 (1NC) LM2T CF01 (1NC Faston) LM2T C01D (1LB)

Contact elements snap onto the mounting adapter. The following contacts can be fitted on the mounting adapter on 2-position illuminated buttons:

- Up to 4 contacts when one of the lamp-holders type LM2T DL400, LM2T EL400, LM2T ZL230, LM2T L... or
- LM2T M... is used (see page 7-40 or 41).
 On the cover of LPZ control station, up to 2 contacts per actuator can be internally fitted, 1 each on the right and/or left, when one of the lamp-holders type LM2T DL400, LM2T EL400, LM2T ZL230, LM2T L... or LM2T M... is used in the middle position.
- Up to 2 contacts when one of the lamp-holders type LM2T YL... or LM2T GL... is used (see page 7-40).

The following contacts can be fitted on the mounting adapter on 3-position illuminated buttons:

- Up to 4 contacts when one of the lamp-holders type LM2T DL400, LM2T EL400, LM2T ZL230, LM2T L... or LM2T M... is used (see page 7-40 or 41).
- On the cover of LPZ control station, up to 2 contacts per actuator can be internally fitted, 1 each on the right and/or left, when one of the lamp-holders type LM2T DL400, LM2T EL400, LM2T ZL230, LM2T L... or LM2T M... is used in the middle position.

NOTE: No lamp-holder type LM2T YL... or LM2T GL... can

Selector switch type of positions

Maintained position.

Spring return position.

Selector switch rotation angles

2 position





Lamp-holder elements See page 7-42 and 43.

Lamps

Maximum recommended power: 1.2W. See page 7-38.

Certifications and compliance

Certifications obtained: UL Listed for USA and Canada, (cULus - File E93601), as Auxiliary Devices; EAC, RINA, LROS, CCC.



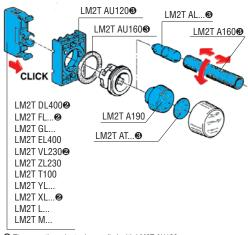
Pilot light heads



8 LM2T IL10...

Order code	Colour	Qty per pkg	Wt
		n°	[kg]
Without mountin	g adapter.		
8 LM2T IL103	Green	10	0.024
8 LM2T IL104	Red	10	0.024
8 LM2T IL105	Yellow	10	0.024
8 LM2T IL106	Blue	10	0.024
8 LM2T IL107	Transparent	10	0.024
8 LM2T IL1187	Transparent 4 0	10	0.024

• With symbol indicating dangerous voltage (IEC/EN 60417 5036-a).



- The mounting adapter is supplied with LM2T AU120.
 Can be purchased separately. Refer to page 7-38, 7-39 or 42.

Operational characteristics

- Any mounting position allowed
- Ambient conditions:
- Operating temperature: -25...+60°C
 Storage temperature: -40...+70°C
 Degree of protection:

- Per IEC/EN: IP65
 Per UL: Type 1, 2, 3R, 4, 4X, 12, 12K.

An aluminium and zinc alloy (zama) is used for the metal part whereas plastic parts are made of polyamide and polycarbonate.

Mounting adapter See page 7-41. Type: LM2T AU120.

The adapter is fixed to the mounting surface by means of incorporated screws (Tmax = 0.8Nm/0.59lbft).

Pilot light heads latch onto the mounting adapter by simple rotation through a Ø22mm/Ø0.87" drilling also on the cover of LPZ control stations and exclusively with one of the following large helders integrable mounted in the middle. following lamp-holders, internally mounted in the middle position: LM2T DL400, LM2T EL400, LM2T ZL230, LM2T L... or LM2T M... for each light head.

Lamp-holder elements

See page 7-42 and 43.

Maximum recommended power: 1.2W. See page 7-38.

Certifications and compliance

Certifications obtained: RINA, LROS, EAC, CCC, UL Listed for USA and Canada (cULus - File E93601), as Auxiliary Devices.

Compliant with standards: IEC/EN 60947-1, IEC/EN 60947-5-1, UL508, CSA C22.2 n° 14.

Potentiometer drives



8 LM2T P100 (with mounting adapter)



(with mounting adapter)

Order code	Characteristics	Qty per pkg	Wt
		n°	[kg]
Complete with mounting adapter.			
8 LM2T P100@	With graduated scale	10	0.070
8 LM2T P110@	With variable index	10	0.070

Potentiometer not included.

Operational characteristics

- Suitable for potentiometers with 6 and 6.3mm/0.24-0.25" diameter shaft and minimum 40mm/1.6" shaft length
- Ambient conditions:
- Operating temperature: -25...+60°C

- Storage temperature: -40...+70°C Any mounting position allowed Degree of protection: IP65 (warranted by potentiometers with a cylindrical shaft).

An aluminium and zinc alloy (zama) is used for the metal part whereas plastic parts are made of polyamide and polycarbonate.

Mechanical endurance

Mechanical life: 300,000 cycles.

Mounting adapter

Standard supply with actuator. The adapter is fixed to the mounting surface by means of incorporated screws (Tmax = 0.8Nm/0.59lbft). Operators will latch onto the mounting adapter with a simple twist; not suitable for LPZ control stations.

Certifications and compliance

Certifications obtained: EAC, CCC Compliant with standards: IEC/EN 60947-1, IEC/EN 60947-5-1.



Joysticks



8 LM2T J... (without mechanical interlock)



8 LM2T J... (with mechanical interlock)

Accessories

8 LM2T AU101

Order code	Type of positions	N° auxiliary elements	Qty per pkg	Wt
		NO	n°	[kg

Without mechanical interlock. Complete with auxiliary contact.

Label Holder excluded.				
8 LM2T J200	•	2	1	0.082
8 LM2T J201		2	1	0.082
8 LM2T J400		4	1	0.104
8 LM2T J401	+	4	1	0.104

With mechanical interlock in centre position. Complete with auxiliary contact. Label holder excluded

Complete with auxiliary contact. Laber notice excluded.				
8 LM2T J210	•	2	1	0.082
8 LM2T J211	+	2	1	0.082
8 LM2T J410		4	1	0.104
8 LM2T J411	+	4	1	0.104

Order code	Description	Qty per pkg	Wt
		n°	[kg]
8 LM2T AU101	2-4 directional holder for adhesive legends	10	0.004

Operational characteristics

- Any mounting position allowed LM2T J2... types can be used with LPZ control stations Ambient conditions:
- Operating temperature: -25...+60°C
 Storage temperature: -40...+70°C

- Degree of protection:
 Per IEC/EN: IP65
 Per UL: Type 1, 2, 3R, 4, 4X, 12, 12K
 - IP20 for contact elements.

An aluminium and zinc alloy (zama) is used for the metal parts whereas plastic parts are made of polyamide and polycarbonate.

The sealing boot is made of NBR rubber.

Mechanical endurance

Mechanical life: 1,000,000 cycles.

General characteristics of contact elements

Wiping action and dual scraping-oscillating effect. IEC rated insulation voltage: 690V

IEC rated thermal current Ith: 10A

UL/CSA and IEC/EN 60947-5-1 designation: A300 Q300.

IEC/EN operational characteristics in AC15 category: [\/] 12 24 48 120

[A]	6	6	6	6	3	
IE(C/EN oper	rational ch	aracteristi	cs in DC1	3 category	' :
[V]	12	24	48	125	250	
[A]	0.55	0.55	0.55	0.55	0.27	

Short circuit protection fuse, max calibre: 10A gG/SC. Contact resistance: ≤20mΩ. Terminals: Clamp screw with washer

Maximum tightening torque: 1Nm/0.74lbft.

Mounting adapter and contact elements
The joystick is standard supplied with the mounting

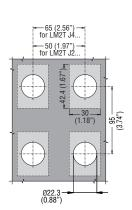
adapter and contact elements.
The adapter is fixed to the mounting surface by means of incorporated screws (Tmax = 0.8Nm/0.59lbft). The joystick latches onto the mounting adapter by simple rotation.

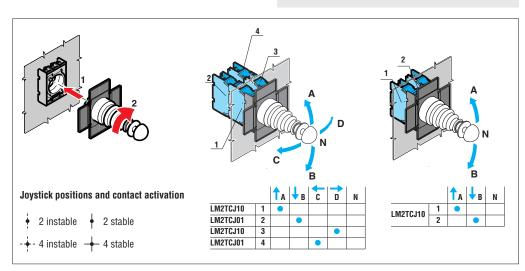
Contact elements snap onto the mounting adapter. Two LM2T CJ... contacts are mounted on joystick LM2T J2... type and 4 LM2T CJ... contacts on LM2T J4...

The mounting adapter and contact elements of LM2T J2... types can be internally mounted on LPZ control stations covers.

Certifications and compliance

Certifications obtained: CCC, EAC, UL Listed for USA and Canada (cULus - File E93601), as Auxiliary Devices. Compliant with standards: IEC/EN 60947-1, IEC/EN 60947-5-1, UL508, CSA C22.2 n° 14.







Accessories and spare parts



8 LM2T A130





8 LM2T A185



Order code	Description	Qty per pkg	Wt
		n°	[kg
8 LM2T A12 ⊙	Coloured diffuser for double touch buttons	10	0.001
8 LM2T A130	Threaded plug for unused drilled holes (black)	10	0.007
8 LM2T A140	Action plug for centre contact	50	0.001
8 LM2T A150	Rod for mechanical reset button (I=140mm/5.5")	10	0.006
8 LM2T A160	BA9s bulb extractor	10	0.004
8 LM2T A161	Hole size adapter set for Ø30mm/1.2" to 22mm/0.87" (2 per hole)	10	0.002
8 LM2T A170	Spare key set for selector or mushroom head button	1	0.008
8 LM2T A170G❷	Spare key set for G series selector or mushroom-head button	1	0.008
8 LM2T A185	Selector switch protection shroud for short lever	10	0.004
8 LM2T A190	Diffuser for pilot light	10	0.003
8 LM2T ALA024	Filament bulb BA9s 24VAC/DC - 1.2W	100	0.002
8 LM2T ALB024	Filament bulb BA9s 24VAC/DC - 2W	100	0.003
8 LM2T ALB048	Filament bulb BA9s 48VAC/DC - 2W	100	0.003
8 LM2T ALB130	Filament bulb BA9s 130VAC/DC - 2W	100	0.003
8 LM2T ALLOO6❸	LED bulb BA9s 6VAC/DC	10	0.003
8 LM2T ALL024❸	LED bulb BA9s 24VAC/DC	10	0.003
8 LM2T ALL048 ⊕	LED bulb BA9s 48VAC/DC	10	0.003
8 LM2T ALN130⊕	Neon bulb ⑤ BA9s 110125VAC	100	0.003
8 LM2T ALN250⊕	Neon bulb ⑤ BA9s 220250VAC	100	0.003
8 LM2T ALP130⊕	Neon bulb ⑤ BA9s 110125VAC	100	0.003
8 LM2T ALP250⊕	Neon bulb ⑤ BA9s 220250VAC	100	0.003

Ocomplete the order code by adding the digit of the selected colour:
3 (green); 4 (red); 5 (yellow); 6 (blue); 7 (transparent); 8 (white).
Versions with different key code. Complete with the numeric code of the key. The following versions are available:
501; 502; 503; 504; 505; 506; 507; 508; 509; 510.
Example of complete code: 8 LM2T A170G505.
Coloured key versions are available on request; consult Customer Service; see contact details on inside front cover.

Add the digit of the selected colour: 3 (green); 4 (red); 5 (yellow). It is advisable to use the same colour of bulb as of the actuator to obtain adequate light emission.

- adequate light emission.
 Neon bulbs emit an amber light and may not be suitable for use with green or blue pilot lights and illuminated actuators.
 Glass with diffuser lens.
 Plastic neon bulb.

Order code

8 LM2T AT...•

8 LM2T AU100@

8 LM2T AU105❷

8 LM2T AU106

8 LM2T AU107

8 LM2T AU108

8 LM2T AU13❸

8 LM2T AU14**⊕**

8 LM2T AU157

8 LM2T AU159

LPX DIN

Description

Printed label to be

Legend holder

labels)

writing (for LM2T AU105)

engraving (for LM2T AU105)

IP66 boot for

pushbuttons . LM2T B1/R1.

IP66 boot for

pushbuttons

IP66 boot for double and triple buttons (transparent) Shroud for buttons

LM2T B2/B3//BL2/R2..

8 LM2T B62/63/65/66... 8 LM2T BL62...

Adapter for mounting 8 LM2T... buttons on DIN rail 35mm/1.38"

Legend holder (for

8 LM2T AU106 paper or 8 LM2T AU108 plastic

Blank paper label for

Transparent protection

for LM2T AU106 label

Blank plastic label for

inserted in pilot lights and illuminated pushbuttons

Qty

n°

50

50

50

50

50

50

10

10

10

10

10

10

10

per pkg

Wt

[kg]

0.001

0.001

0.003

0.002

0.001

0.002

0.006

0.009

0.007

0.010

0.008

0.012

0.006



Accessories and spare parts



8 LM2T AT...



8 LM2T AU100



8 LM2T AU105



8 LM2T AU108 8 LM2T AU106



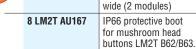












8 LM2T AU170 Actuator gasket



8 LM2T AU159



LPX DIN

0	Available only on specific request, consult Customer Service; see contact	
	details on inside front cover.	

² To preserve actuators degree of protection (IP65) place their gasket

(transparent)



between legend holder and mounting surface. For flush and extended push-buttons, complete the order code by adding the digit of the required colour: 2 (black); 3 (green); 4 (red); 5 (yellow); 6 (blue); 7 (transparent); 8 (white).

For illuminated push-buttons, add only digit 7 (transparent).

Labels with text for LM2T AU100 legend holder



8 LM2T AGB230

Order code	Text	Qty per pkg	Wt
		n°	[kg]
General use.			
8 LM2T AU206	Blank for writing	50	0.001
8 LM2T AU207	Sheet with 108 labels for laser printing •	10	0.005
8 LM2T AU208 ⊕	Sheet with 108 laser-printed labels	10	0.005
8 LM2T AI210	LATCH	50	0.001
8 LM2T AI211	OPEN	50	0.001
8 LM2T AI212	STOP STOP	50	0.001
8 LM2T AI213	GENERAL STOP	50	0.001
8 LM2T AI214	STOP RESET	50	0.001
8 LM2T AI215	FORWARD	50	0.001
8 LM2T AI216	CLOSE	50	0.001
8 LM2T AI217	RIGHT	50	0.001
8 LM2T AI218	LOWER	50	0.001
8 LM2T AI219	OFF	50	0.001
8 LM2T Al220	EMERGENCY	50	0.001
8 LM2T Al221	OFF	50	0.001
8 LM2T Al222	REVERSE	50	0.001
8 LM2T AI223	ON	50	0.001
8 LM2T AI237	THERMAL TRIP	50	0.001
8 LM2T AI224	SLOW	50	0.001
8 LM2T Al225	RUNNING	50	0.001
8 LM2T AGB226	RESET	50	0.001
8 LM2T AI226	RESET	50	0.001
8 LM2T AI227	RAISE	50	0.001
8 LM2T AI228	LEFT	50	0.001
8 LM2T Al229	POWER ON	50	0.001
8 LM2T AGB225	START	50	0.001
8 LM2T AGB230	STOP STOP	50	0.001
8 LM2T AGB214	STOP-RESET	50	0.001
8 LM2T AI231	FAST	50	0.001
For selector switch	nes.	1	
8 LM2T Al232	STOP-START	50	0.001
8 LM2T AI233	AUTO-MAN	50	0.001
8 LM2T AI234	AUTO-O-MAN	50	0.001
8 LM2T AI242	MAN-O-AUTO	50	0.001
8 LM2T AI235	FWD-0-REV	50	0.001
8 LM2T AI236	ON - OFF	50	0.001
8 LM2T AI241	MAN-AUTO	50	0.001
8 LM2T AGB232	STOP-START	50	0.001
8 LM2T AGB236	OFF-ON	50	0.001
International labels		T	
8 LM2T AU200	0	50	0.001
8 LM2T AU201	1	50	0.001
8 LM2T AU202	II	50	0.001
	for selector switches.	T	
8 LM2T AU203	0-1	50	0.001
8 LM2T AU204	1-11	50	0.001
O LEGAT ALIONE	1.1.43.11		

General characteristics

The labels have indelible scratch-proof black lettering on metalised grey polycarbonate background (adhesive).

Special versionsLabels in different languages are available.
Consult Customer Service; see contact details on inside front cover.

- Recommended use with LM2T AU206 blank label.

0	Sheet with 108 adhesive labels.
0	Complete code with label text required.

Plastic disk for mushroom lead pushbuttons	Ordering code	Text	Qty per pkg	Wt
			n°	[kg]
	8 LM2T AU112	EMERGENCY STOP Ø90mm/3.5"	10	0.005
EMERGENCY	8 LM2T AU113	EMERGENCY STOP Ø90mm/3.5"	10	0.005
	8 LM2T AU114	EMERGENCY STOP Ø60mm/2.4"	10	0.003
	8 LM2T AU115	EMERGENCY STOP Ø60mm/2.4"	10	0.003
STOP	8 LM2T AU118	ARRET D'URGENCE / NOT-AUS / PARO EMERGENCIA Ø60mm/2.4"	10	0.003

8 LM2T AU205 | I-O-II

General characteristics

The disks are made of non-adhesive plastic. It is not possible use plastic disks with protection 8 LM2T AU159.

0.001

50

Special versions
The disk text in different languages is available. Consult Customer Service; see contact details on inside front cover.



Mounting adapter



Q	ī	МОТ	Λ١	112

Order code	Description	Qty per pkg	Wt
		n°	[kg]
Only for metal series			
8 LM2T AU120	Mounting adapter	10	0.019

Contact elements





8 LM2T C...



8 LM2T E...



8 LM2T CF01



8 LM2T CF10

Order code	Function	Qty per pkg	Wt
		n°	[kg]
0			

Screw termination.

Without mounting adapter

8 LM2T C10 ⊕	.4	NOO	10	0.011
8 LM2T C10A	.7	EM ❷	10	0.011
8 LM2T C01 →	.1 .2	NC ®	10	0.011
8 LM2T C01D0	.6	LB OO	10	0.011

Screw termination. With mounting adapter.

8 LM2T E10 ⊙	.4	NOO	10	0.029
8 LM2T E01 →	.1 	NC ®	10	0.029

Faston termination Without mounting adapter

8 LM2T CF100	.3	NO •	10	0.012
8 LM2T CF01 →	.1 	NC ⊗	10	0.012

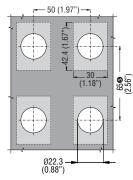
- Use LM2T C10A (EM) or LM2T C01 (NC) type only with push-push actuators. Not suitable for push-push actuators.

 Normally open contact with early make operation.

 Direct (positive) opening action → in accordance with IEC/EN 60947-5-1.

 Normally closed contact with late break operation.

Drillings - Minimum recommended distances



1 Using contacts with Faston elements, the minimum vertical pitch is 90mm/3.54".

Operational characteristics

- Any mounting position allowed
- The adapter is fixed to the mounting surface by means of incorporated screws (Tmax = 0.8Nm/0.59lbft) also internally on LPZ control stations covers

 Contact elements snap onto the adapter

 Maximum tighthening torque for screw terminals: 1Nm

- Ambient conditions:
- Operating temperature: -25...+60°C
 Storage temperature: -40...+70°C
- Degree of protection:
- IP20 for contacts elements with screw termination
- IP00 for contact elements with Faston termination.

General characteristics of contact elements

Wiping action and dual scraping and oscillating effect, IEC rated insulation voltage: 690V IEC rated thermal current Ith: 10A Conductivity: 5V 10mA.

UL/CSA and IEC/EN 60947-5-1 designation: A600 Q600. IEC/EN operational characteristics in AC15 category:

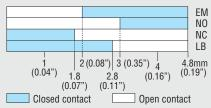
0,	01		,,,,,,,,	0	,,,,,,,,,,,,,,,,,,,,,,,,,,,,,,,,,,,,,,,	00			·
[V]	12	24	48	120	240	400	480	500	600
[A]	6	6	6	6	3	1.9	1.5	1.4	1.2
IEC/EN operational characteristics in DC13 category:									
[V]	12	24	ļ	48	125	250	440	500	600
[A]	3	3		1.5	0.55	0.27	0.15	0.13	0.1

Short-circuit protection fuse: max. calibre 10A gG/SC Contact resistance: ≤20mΩ

Terminals: Clamp screw with washer

Faston 1-6.35mm/0.25" or 2-2.8mm/0.11".

Stroke of contact elements



Maximum conductor cross section for screw terminals 1 or 2 2.5mm² or AWG12 cables

Mechanical and electric endurance

Operating force	: 0.5kg / 1.1lb	(contact elements).
Electrical life:	LM2T C10	1,000,000 cycles
	LM2T CF10	1,000,000 cycles
	LM2T C01	1,000,000 cycles
	LM2T CF01	1,000,000 cycles
	LM2T C10A	600,000 cycles
	LM2T C01D	600.000 cycles.

Certifications and compliance

Certifications obtained: RINA, LROS, EAC, CCC, UL Listed, for USA and Canada (cULus - File E93601), as Auxiliary Devices.

Compliant with standards: IEC/EN 60947-1, IEC/EN 60947-5-1, UL508, CSA C22.2 n° 14.

Lamp-holder elements without mounting adapter



8 I M2T FI 400 8 LM2T ZL230



8 LM2T YL... 8 LM2T GL...

Order code Rated Qtv Wt Type of supply bulb per supplied voltage pkg [V] 50/60Hz n° [kg] Direct supply. **8 LM2T EL400** ≤415VAC/DC No 0.011 10 With resistor and diode

Willi lesisioi allu uloue.					
8 LM2T ZL230 ⊕	230VAC	Yes 130V (2W)	10	0.015	
With transformer®					
8 LM2T YL110❷	110120VAC	Yes 24V (1.2W)	1	0.086	
8 LM2T YL230❷	220240VAC	Yes 24V (1.2W)	1	0.084	
8 LM2T YL400❷	380415VAC	Yes 24V (1.2W)	1	0.087	

Flashing ® .				
8 LM2T GL048❷❸	2448VAC	No	1	0.027
8 LM2T GL230❷❸	110230VAC	No	1	0.027

Lamp-holder elements with mounting adapter



8 LM2T	DL400
--------	-------

Order code	Rated supply voltage	Type of bulb supplied	Qty per pkg.	Wt
	[V] 50/60Hz		n°	[kg]
Direct supply				

				. 01
Direct supply.				
8 LM2T DL400 ⊙	≤415VAC/DC	No	10	0.029

Test element for lamp-holders without mounting adapter



8 LM2T T100

Order code	Description	Qty per pkg.	Wt
		n°	[kg]
Test element for la	Test element for lamp-holders.		
8 LM2T T100	Test element 666	10	0.011

- Filament bulb, BA9s U≤130VAC/DC max 2.6W (not supplied); maximum dimensions 11x28 mm.
- For higher voltages, use neon bulbs. Not suitable for 3-position selectors.
- Filament bulb, BA9s (not supplied); maximum dimensions 11x28mm/0.4x1.1".

Use bulbs with rated voltage equal to that of the power supply. Suitable for AC duty only.

Suitable for AC duty only.

E.g.: With 8 LM2T FL230, use 110VAC bulbs if power supply is 110VAC and 230VAC bulbs if power supply 230VAC. 2.6W max bulb rating.

MultiLED bulbs must not be fitted.

In case of test circuits for lamp-holders having load in parallel, two

- LM2T T100 elements are required for each bulb.

 Refer to the wiring diagram attached to the product or consult Customer Service; see contact details on inside front cover.
- 6 In case of neon bulbs, consult Customer Service; see contact details on inside front cover.
- Only use with lamp-holder elements:
- With direct supply
 With resistor and diode Not suitable for use with test element.

Operational characteristics

- Operating supply voltage limits for all types: -15...+10% Ue
- Any mounting position allowed
- The adapter is fixed to the mounting surface by means of incorporated screws (Tmax = 0.8Nm/0.59lbft) also internally on LPZ control stations covers
- Lamp-holder elements snap onto the adapter
- Only lamp-holder elements LM2T DL400, LM2T EL400, LM2T T100 and LM2T ZL230 can be used with LPZ control stations
- Maximum tightening torque: 1Nm/1.57lbft
- Ambient conditions:
 - Operating temperature: -25...+60°C
 - Storage temperature: -40...+70°C
- Degree of protection: IP20.

Mounting adapter

See page 7-41.

Type: LM2T AU120 for LM2T EL400, LM2T ZL230, LM2T YL..., LM2T GL... and/or LM2T T100.

Maximum conductor cross section

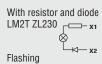
1 or 2 2.5mm² or AWG 12 cables.

Wiring diagrams

Direct supply LM2T FL400 LM2T DL400







LM2T GL

Certifications and compliance

Certifications obtained: RINA, LROS, GOST, CCC, UL Listed for USA and Canada (cULus - File E93601), as Auxiliary Devices.

Compliant with standards: IEC/EN 60947-1, IEC/EN 60947-5-1, UL508, CSA C22.2 n° 14.



LED elements steady light



Screw termination.

Order code

[V]

Supply voltage

LED

colour

Qty

per

pkg n°

Wt

[kg]

Supplied without mounting adapter.				
8 LM2T LB30	1230VAC/DC	Green	10	0.016
8 LM2T LB40		Red	10	0.016
8 LM2T LB50		Yellow	10	0.016
8 LM2T LB60		Blue	10	0.016
8 LM2T LB80		White	10	0.016
8 LM2T LE3	85140VAC	Green	10	0.016
8 LM2T LE4		Red	10	0.016
8 LM2T LE5		Yellow	10	0.016
8 LM2T LE6		Blue	10	0.016
8 LM2T LE8		White	10	0.016
8 LM2T LM3	185265VAC	Green	10	0.016
8 LM2T LM4		Red	10	0.016
8 LM2T LM5		Yellow	10	0.016
8 LM2T LM6		Blue	10	0.016
8 LM2T LM8		White	10	0.016

Only LM2T LB... type is suitable for use with LM2T T100 test element.

LED elements flashing light



8 LM2T M...

Order code	Supply voltage	LED colour	Qty per pkg.	Wt
	[V]		n°	[kg]

Screw termination.

Supplied without mounting adapter.

P P				
8 LM2T MB3❷	1830VAC/DC	Green	10	0.016
8 LM2T MB4@		Red	10	0.016
8 LM2T MB5❷		Yellow	10	0.016
8 LM2T MB6❷		Blue	10	0.016
8 LM2T MB8❷		White	10	0.016
8 LM2T ME3	85140VAC	Green	10	0.016
8 LM2T ME4		Red	10	0.016
8 LM2T ME5		Yellow	10	0.016
8 LM2T ME6		Blue	10	0.016
8 LM2T ME8		White	10	0.016
8 LM2T MM3	185265VAC	Green	10	0.016
8 LM2T MM4		Red	10	0.016
8 LM2T MM5		Yellow	10	0.016
8 LM2T MM6		Blue	10	0.016
8 LM2T MM8		White	10	0.016
_				

② Only LM2T MB... type is suitable for use with LM2T T100 test element.

Operational characteristics

- Rated frequency: 50-60Hz
- Supply voltage:
 Steady light: 12...30VAC/DC; 85...140VAC; 185...265VAC
- Flashing light: 18...30VAC/DC; 85...140VAC, 185...265VAC
- Maximum consumption:
 Steady and flashing light: 17mA-0.50W (12...30VAC/DC); 20mA-0.40W (85...140VAC); 18mA-0.55W (185...265VAC)
- Protection:
 - · Against overvoltages
 - Against stray currents in wiring
 - To reduce flickering phenomenon
- To withstand vibrations
- Minimum activation voltage:
 Steady light: 4V-1mA (12...30VAC/DC); 30V-4mA (85...140VAC); 55V-4mA (185...265VAC)
- Flashing light: 5V-1.5mA (18...30VAC/DC); 13V-1.5mA (85...140VAC); 25V-1.5mA (185...265VAC)
- Electrical life: 100,000 hours
- Snap onto 8 LM2T AU120 mounting adapter in the middle position for each illuminated actuator, also internally on the LPZ control station cover
- No other element can be stacked behind LED elements
- Any mounting position allowed
- Maximum tightening torque: 1Nm
- Ambient conditions:
- Operating temperature: -25...+60°C
 Storage temperature: -40...+85°C
- Degree of protection: IP20.

Mounting adapter

See page 7-39. Type: LM2T AU120.
The adapter is fixed on the mounting surface by means of incorporated screws (Tmax=0,8Nm/0.59lbft).

Maximum conductor cross section

1 or 2 2.5mm² or AWG12 cables.

Wiring diagram



Certifications and compliance

Certifications obtained: EAC, CCC, UL Listed for USA and Canada (cULus - File E93601), as Auxiliary Devices. Compliant with standards: IEC/EN 60947-1 IEC/EN 60947-5-1, UL508, CSA C22.2 n° 14-95.

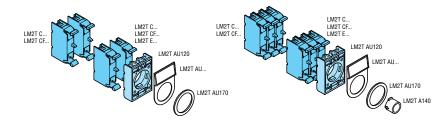
COMBINATIONS FOR METAL SERIES PUSHBUTTONS AND SELECTOR SWITCHES

SPRING-RETURN BUTTONS





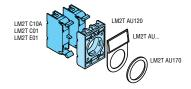




PUSH-PUSH BUTTONS







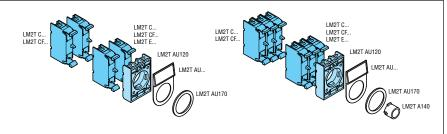
NORMAL STOPPING MUSHROOM-HEAD BUTTONS







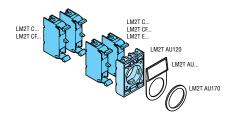




MUSHROOM-HEAD LATCH BUTTONS



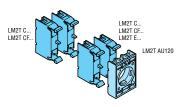




DOUBLE-TOUCH BUTTONS

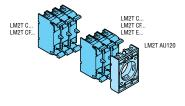






TRIPLE-TOUCH BUTTONS





SELECTOR SWITCHES

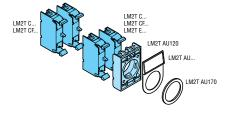


LM2T S1...

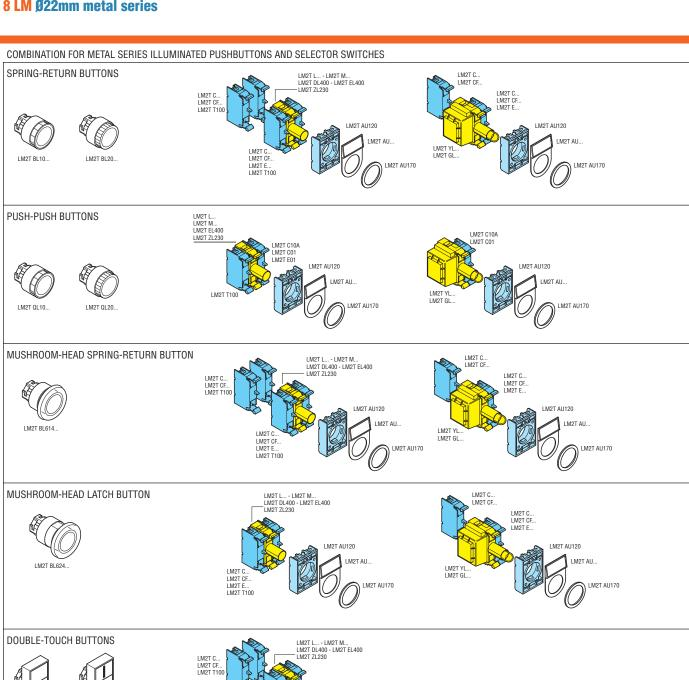




LM2T S3..

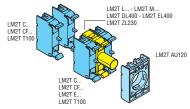


8 LM Ø22mm metal series



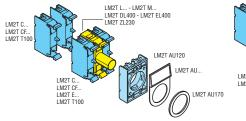


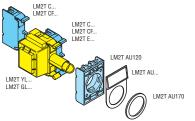




2-POSITION SELECTOR SWITCHES

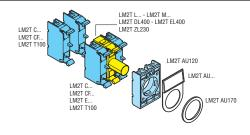






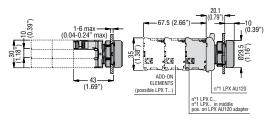
3-POSITION SELECTOR SWITCHES



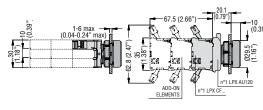


PLATINUM SERIES PUSHBUTTONS AND SELECTOR SWITCHES

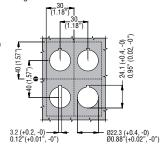
Flush pushbutton with screw terminal contact or LED or test elements



Flush pushbutton with Faston contact elements



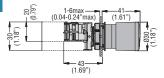
Drillings - Minimum recommended distances

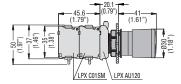


1 When Faston contacts are used, the vertical pitch must be 85mm minimum.

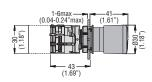
Mushroom-head pushbutton with auto-monitor contacts

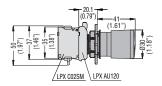
LPX CO1SM



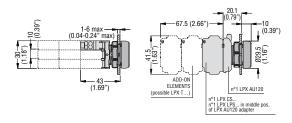


LPX CO2SM

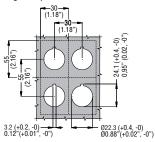




Flush pushbutton with test element and spring-clamp terminal contact or LED elements LPX CS... - LPX LPS...



Drillings – Minimum recommended distances with spring-clamp terminal contact or LED elements

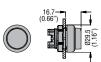


Spring-return and push-push buttons



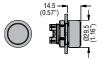
Flush LPC B1.. Illuminated flush LPC BL1. LPX BO@

Push-push LPC Q1... LPX Q0@ Illuminated push-push LPC QL1...



LPC BL2...

Extended Push-push
LPC B2... LPC Q2...
Illuminated extended Illuminated push-push LPC OL2. LPX QL0@

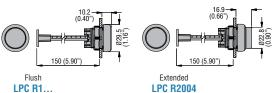


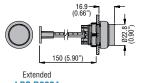
Shrouded LPC B30.. LPX B3❷

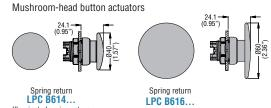
Illuminated spring return LPC BL614...

2 Complete with cap or lens.

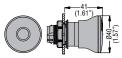
Mechanical buttons



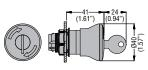




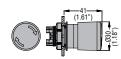
Mushroom-head latch button actuators



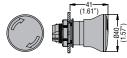




Turn key to release LPC B684...



Turn to release **LPC B6634**



Turn to release **LPC B6644** Illuminated turn to release LPC BL664...

Push-pull LPC B674...

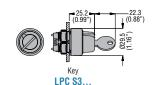
Turn to release LPC B634...

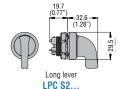
7-46

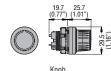
Pushbuttons and selector switches

PLatinum series dimensions [mm (in)]









LPC \$4...

Flush double-touch buttons with or without light indicator



LPC BL71...

Double-touch buttons with an extended button with or without light indicator



LPC BL72...

middle extended button

LPC B73.

Triple-touch button with

Drillings - Minimum recommended distances (+0.4, -0) " (0.02, -0") Ø22.3 (+0.4, -0) Ø0.88"(+0.02", -0")



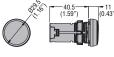


Monoblock buzzers

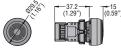
Monoblock potentiometer

Communication interfaces LPC D...





LPM.



LPC ZS.

Label









Threaded plug for unused drilled holes

Knob selector switch protection



Label holder

Label holder Label

Plastick disk for mushroom-head pushbuttons

 \bigcirc

LPX A130

LM2T AU185

LPX AU100

LPX AU109 LM2T A...2...

LPX AU105

LPC PA..

LPX AU108 LPX AU113

LPX AU115 LPX AU118

Cable gland

Rubber boot for flush buttons







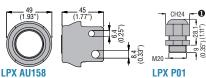
Double/triple button boot



Rubber boot for mushroom-head buttons



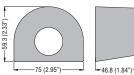
Padlockable protection for mushroom-head latch buttons



LPX AU13...

LPX AU14...

Shroud for mushroom-head latch buttons



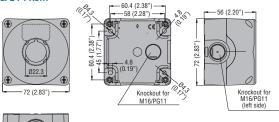


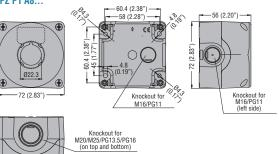
LPX DIN

60.15 (2.36")—

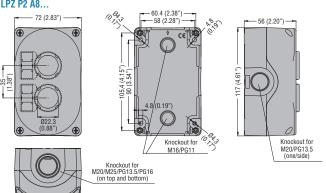
LPX AU159

CONTROL STATIONS WITHOUT ACTUATORS LPZ P1 A5... LPZ P1 A8...

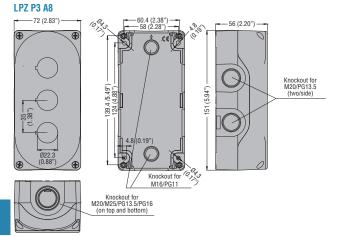




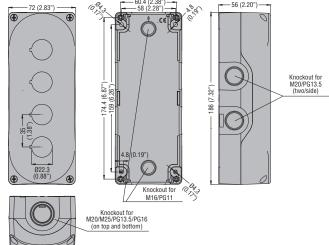
LPZ P2 A5... LPZ P2 A8...



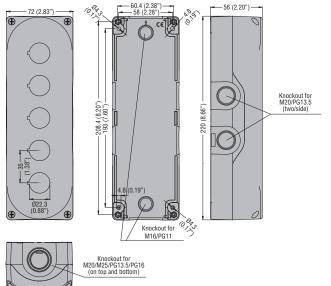
CONTROL STATIONS WITHOUT ACTUATORS



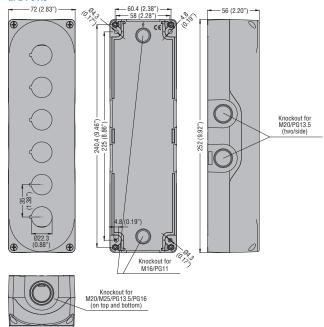
LPZ P4 A8



LPZ P5 A8

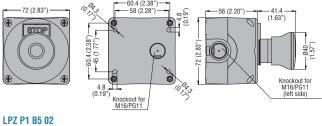


LPZ P6 A8

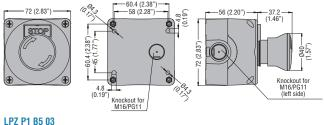


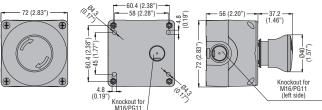
CONTROL STATIONS WITH ONE ACTUATOR

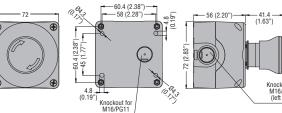
LPZ P1 B8 01



LPZ P1 B8 02







Top view for LPZ P1...

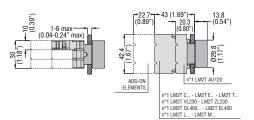


Pushbuttons and selector switches

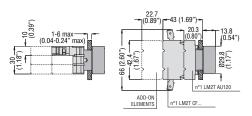
8 LM Ø22mm metal series dimensions [mm (in)]

METAL PUSHBUTTONS AND SELECTOR SWITCHES 8 LM SERIES

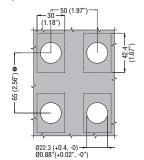
Flush pushbutton with contact or lamp-holder elements (direct or resistor-diode type) or test element



Flush pushbutton with Faston contact elements



Drillings - Minimum recommended distances

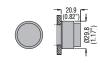


When Faston contacts are used, the vertical pitch must be 90mm minimum.

Pushbutton actuators



Flush
LM2T B1...
Push-push
LM2T Q1...

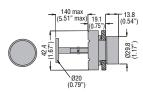


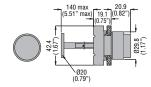
Extended
LM2T B2...
Push-push
LM2T Q2...
Illuminated extended
LM2T BL2...
Illuminated push-push
LM2T QL2...



Shrouded
LM2T B30...
Illuminated flush
LM2T BL1...
Illuminated push-push
LM2T QL1...

Reset buttons (complete unit)

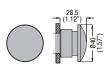




LM2T R1...

LM2T R2004

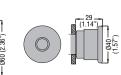
Mushroom-head button actuators



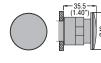
Spring return
LM2T B614...
Illuminated spring return
LM2T BL614...



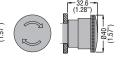
Spring return LM2T B616...



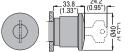
Push-pull LM2T B624...



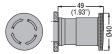
Illuminated push-pull LM2T BL624...



Turn to release LM2T B634...



Turn key to release LM2T B654...



Turn to release LM2T B6644

Double-touch actuators with or without indicator 2 flush buttons



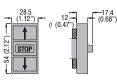
LM2T B71... LM2T BL71...

Double-touch actuators with or without indicator 1 flush and 1 extended button



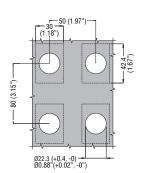
LM2T B72... -LM2T BL72...

Triple-touch actuators with middle extended button

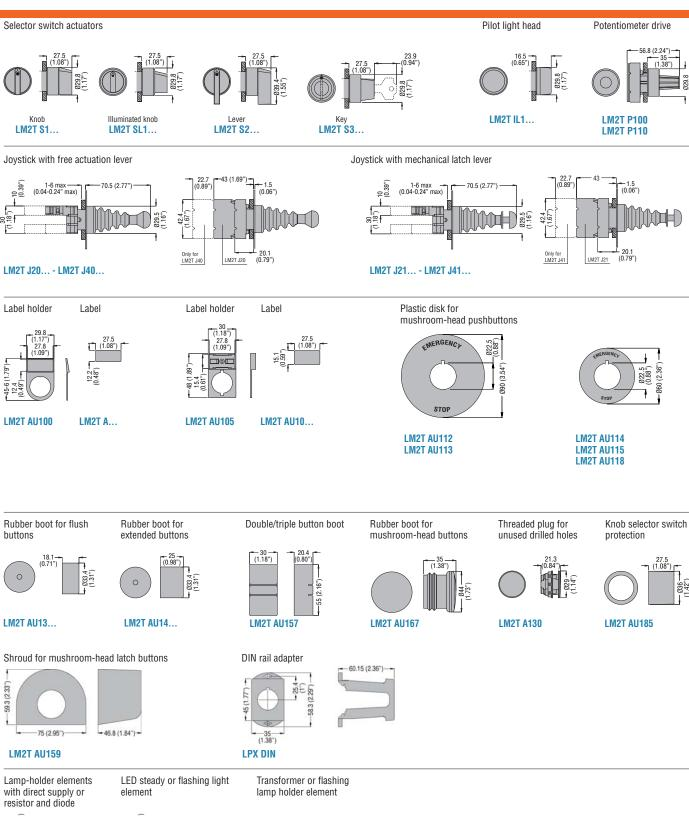


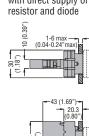
LM2T B73...

Drillings - Minimum recommended distances

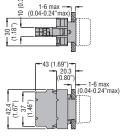








LM2T DL400



LM2T L... - LM2T M...

1-6 max (0.04-0.24" max)

LM2T YL... - LM2T GL... LM2T XL... - LM2T FL...

Pushbuttons and selector switches Wiring diagrams



