Safety magnetic sensors Cylindrical safety magnetic sensors Type SMSA3P02





- Suitable for applications in safety category 4 in accordance with EN ISO13849-1:2008 when connected to appropriate safety devices
- 1NO + 1NC outputs
- Cable output connection
- Cylindrical housing
- Multiple flux coding

Contact type

Product Description

The SMSA3P02 series is designed in conformity with EN 292-1, EN 292-2, EN 60204-1 and EN 1088. It is characterized by multiple flux coding and is suited for

applications up to safety Category 4, in accordance with EN ISO13849-1:2008 when connected to appropriate safety devices.

Ordering Key	SMS A3 P 02		
Safety magnetic sensor — Diameter —			
Housing material —			

Type Selection

Output	Operating distance	LED indication	Item code	Item Code (UL)
1 NO + 1 NC	15 mm	No	SMSA3P02	SMS 3P AQ 02M

Output Specifications

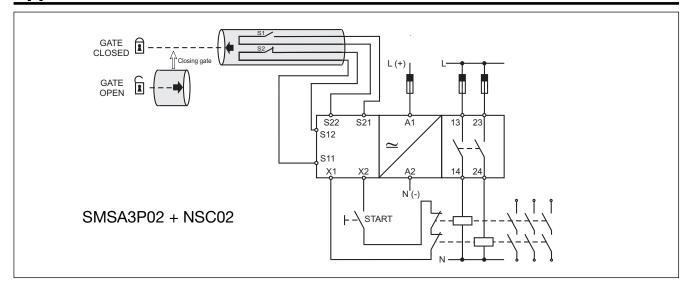
Output Specifications			
Output	Category 4 (EN ISO13849-1:2008) 1 NO + 1 NC		
Output Connection	Cable (PVC, AWG 26,L=2m 4x0.15 mm²)		
Contact ratings Max Switching Voltage Max Switching Current Max Switching Power	100 VAC 0.25 A 5 VA		

General Specifications

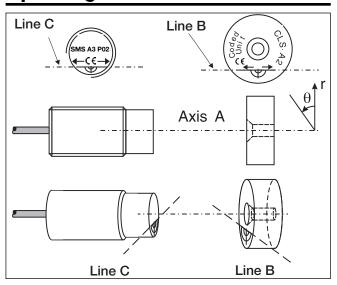
Operating distance ON	15 ± 4 mm	
Release distance OFF	20 ± 6 mm	
Reset distance	25 ± 7 mm	
Suitable magnetic unit	CLSA3 (CLSA30PE0)	
Misalignment	max ± 4 mm	
Housing Dimensions Material	M30x1.5 Plastic	
Weight	Approx. 70 g	
Environment Degree of protection Operating temperature Storage temperature	IP 67 -25 ÷ +70 °C -25 ÷ +70 °C	



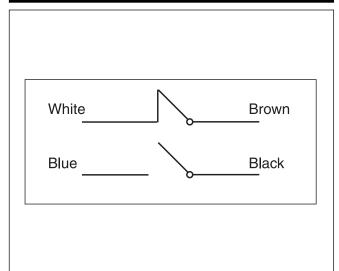
Application



Operating Directions



Wiring Diagrams



Dimensions

