Eliminating starting current in borehole pumps



Borehole pumps, also known as deep-well pumps, are used in dwellings where access to municipal water supply is not available. They are used to pump water out of a borehole (or well) that can be several metres deep in the ground.

Borehole pumps start from as low as 0.5HP up to 10HP and they use CSCR motors since a high starting torque is required.

Current solution

The solution in use today consists of a start capacitor, run capacitor, voltage sensing relay, terminal block and overload protection. This solution is known as a hard start kit.

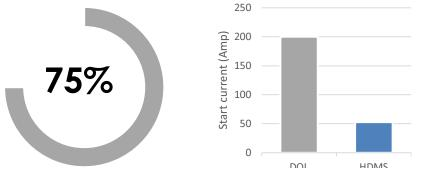
HDMS solution

With HDMS we can start borehole pumps without the start capacitor. At the same time, the voltage sensing relay, terminal block and overload protection can all be removed from the panel because the functions are integrated in HDMS.

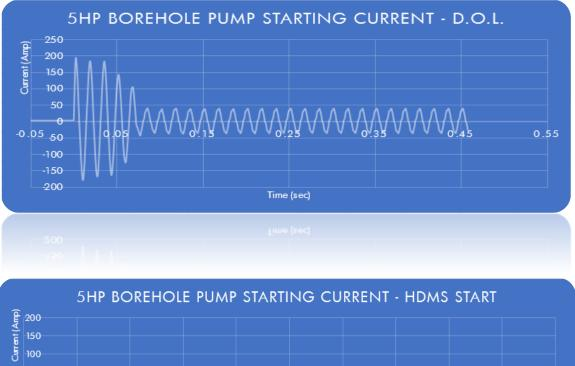
The problem with hard start kits is that there are frequent start capacitor failures and a very high starting current. Well... not anymore – HDMS is designed to overcome these two main issues.

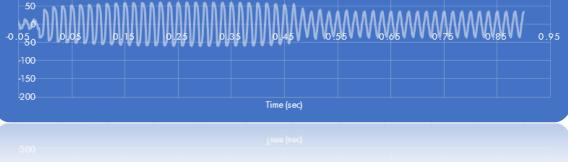


Field test results – Borehole pump



Actual current reduction vs DOL for borehole pump







Main Features and Benefits



No start capacitor

- Less failures in weak grids
- No need to match capacitor to pump Benefit: HDMS eliminates the need for the start capacitor. This is a breakthrough since start capacitors are the components that are more prone to fail in fluctuating voltage networks.



Self-learning

- HDMS adapts its start parameters to the load
- No user adjustments are required
 Benefit: When the pumped medium changes the HDMS can adapt the initial startina toraue so that the pump starts



Tool-free installation

- HDMS uses push-in type connectors
- Cables as large as 10mm² can be used
 Benefit: Installation of HDMS is fun, quick and easy. This solution saves precious installation time and avoids problems related to over and/or under-tightening of screws.