Photoelectrics Diffuse-reflective, Background Suppression Type PH18CNB20...

Product Description

The PH18CNB20... is part of a family of inexpensive general purpose diffuse reflective sensors with backgrund suppression in industrial standard 18 mm cylindrical and square ABS housing.

The sensors are useful in applications where highaccuracy detection as well as small size is required. Compact housing and high power LED for excellent performance-size ratio.

ZIĬ

The potentiometer used for adjustment of the sensitivity makes the sensors highly flexible. The output type is NPN or PNP and the output switching function is NO and NC.

•	Mini	iature	sensor	range
	-		-	

- Range: 200 mm
- · Sensitivity adjustment by potentiometer
- Modulated, red light 625 nm
- Supply voltage: 10 to 30 VDC
- Output: 100 mA, NPN or PNP preset
- Make and break switching function
- LED indication for output and power ON
- · Protection: reverse polarity, short circuit and transients
- Cable and plug versions
- Excellent EMC performance
- Excelent colour matching



Ordering Key

Туре	
Housing style —	
Housing size	
Housing material	
Housing length ———	
Detection principle ——	
Sensing distance	
Output type	
Output configuration ——	
Connection type	
Sensitivity adjustment —	

Type Selection

Housing style	Range Sn	Connection	Ordering no. NPN Make and break switching	Ordering no. PNP Make and break switc
M18 Square type	 200 mm	Cable	PH 18 CNB 20 NASA	PH 18 CNB 20 PASA
M18 Square type	200 mm	Plug	PH 18 CNB 20 NAM1SA	PH 18 CNB 20 PAM1SA
M18 Square type	200 mm	Pigtail	PH 18 CNB 20 NAT1SA	PH 18 CNB 20 PAT1SA

Specifications

Rated operating distance (S _n)	Up to 200 mm, reference target: Kodak test card R27, white, 90% reflective, 100 x 100 mm	
Maximum detecting distance		
White object 90% refl.	≤ 200 mm	
Grey object 18% refl.	≤ 200 mm	
Black object 6% refl.	≤ 150 mm	
Blind zone	8 mm	
Sensitivity control	Adjustable by potentiometer	
Electrical adjustment	210°	
Mecanical adjustment	240°	
Temperature drift	≤ 0.2%/°C	
Hysteresis (H)	≤ 10%	
Rated operational volt. (U_B)	10 to 30 VDC (ripple included)	
Ripple (U _{rpp})	≤ 10%	
Output current		
Continuous (I _e)	≤ 100 mA	
Short-time (I)	≤ 100 mA	
	(max. load capacity 100 nF)	

No load supply current (I_)	\leq 20 mA @ U _B max \leq 40 mA @ U _B min
Minimum operational current (Im)	≤ 0.5 mA
OFF-state current (Ir)	≤ 100 μA
Voltage drop (U _d)	\leq 2 VDC @ I _e max
Protection	Short-circuit, reverse polarity and transients
Light source	InGaAIP, LED, 625 nm
Light type	Red, modulated
Emitter angle	± 3° @ half sensing distance
Ambient light	30.000 lux Incandescent lamp
Operating frequency (f)	≤ 500 Hz
Response time OFF-ON (t _{ON}) ON-OFF (t _{OFF})	≤ 1 ms ≤ 1 ms
Power ON delay (t _v)	≤ 100 ms
Output function Open collector	NPN or PNP

CARLO GAVAZZI

PH18CNB20NAM1SA

CARLO GAVAZZI

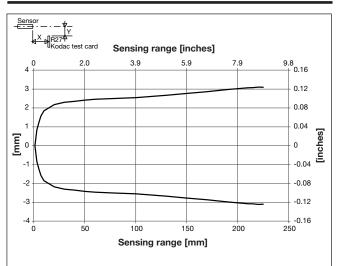
Specifications (cont.)

specifications (con	••)		Ÿ
Output switching function	N.O. and N.C.	Backpart	PC-Transparent
Indication Output ON Power ON	LED, yellow LED, green	Front material Cable gland Trimmer shaft Locknuts	PMMA, red POM, Black POM, Dark Grey PP, black
Environment		Mounting bracket	PPA, black
Installation category Pollution degree	III (IEC 60664/60664A; 60947-1) 3 (IEC 60664/60664A; 60947-1)	Connection Cable	PVC, grey 4 x 0.25 mm², Ø = 4.5 mm
Degree of protection	IP 67, IP 69K* (IEC 60529; 60947-1)	Plug	M12, 4-pin (CONM14NF-series)
Ambient temperature Operating Storage	-25° to +60°C (-13° to +140°F) -40° to +70°C (-40° to +158°F)	Pigtail	PUR, grey, 30 cm 4 x 0.25 mm ² , Ø = 4.5 mm M12, 4-pin (CONM14NF-series)
Vibration	10 to 150 Hz, 1.0 mm/15 G (IEC 60068-2-6)	Weight Cable version	
Shock	30 g / 11ms, 3 pos, 3 neg per axis (IEC 60068-2-6, 60068-2-32)	Pigtail version Plug version	≤ 85 g ≤ 40 g ≤ 25 g
Poted inculation voltage	· · · · · · · · · · · · · · · · · · ·	CE-marking	Yes
Rated insulation voltage	\leq 500 VAC (rms) IEC protection class III	Approvals	cULus (UL508) Supply class 2
Housing material Body	ABS, grey		

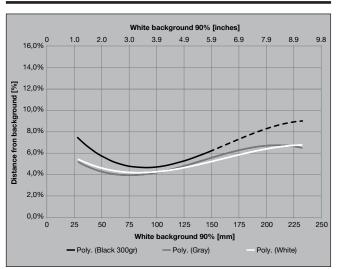
* The IP69K test according to DIN 40050-9 for high-pressure, high-temperature wash-down applications. The sensor must not only be dust tight (IP6X), but also able to withstand high-pressure and steam cleaning. The sensor is exposed to high pressure water from a spray nozzle that is fed with 80°C water at 8'000–10'000 KPa (80–100bar) and a flow rate of 14–6L/min. The nozzle is held 100–150 mm from the sensor at angles of 0°, 30°, 60° and 90° for 30s each. The test device sits on a turntable that rotates with a speed of 5 times per minute. The sensor must not suffer any damaging effects from the high pressure water in appearance and function.



Detection Diagram

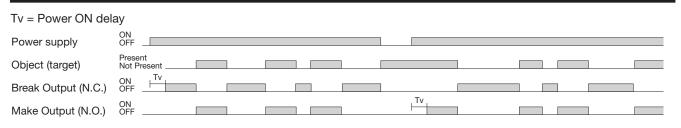


Sensing Conditions

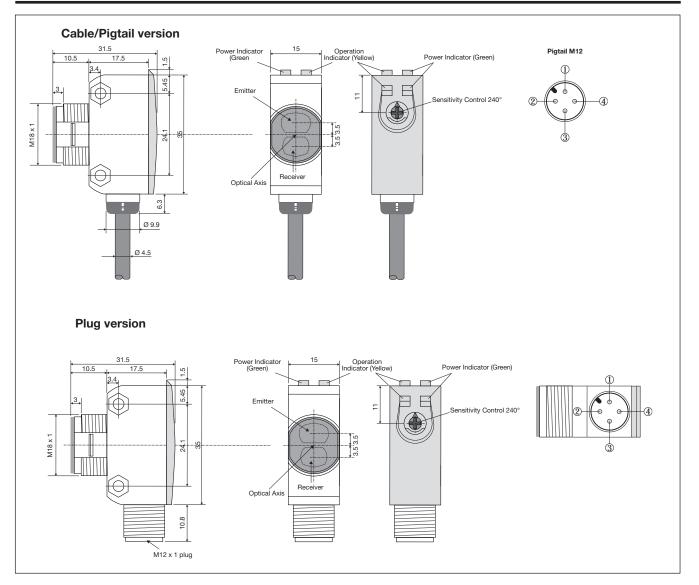


CARLO GAVAZZI

Operation Diagram




Dimensions





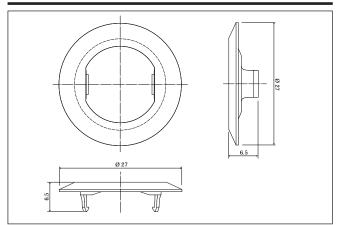
Wiring Diagrams



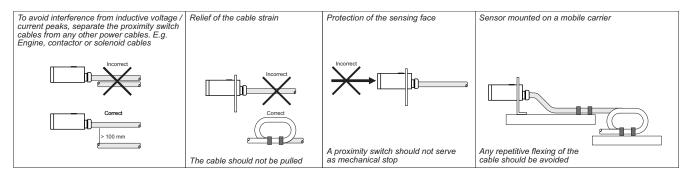
Mounting Systems



APH18-MB1



Installation Hints





Delivery Contents

- Photoelectric switch: PH18CNB20 ...
- Installation instruction on plastic bag
- Screwdriver
- Mounting bracket APH18-MB1
- 2 M18 locknuts
- Packaging: Plastic bag

Accessories

• Connector type CONG1A.. / CONM14NF.. series